
# **Current Employment Statistics Highlights**

### Detailed Industry Employment Analysis

# Contents **Summary** Mining & Logging Construction Manufacturing Wholesale Trade **Retail Trade** Transportation, Warehousing, & Utilities Information **Financial Activities Professional & Business Services Private Education & Health Services** Leisure & Hospitality **Other Services** Government

# Current Employment Statistics Highlights



# July 2024

Release Date: August 2, 2024

Prepared by Analysts of the National Estimates Branch Current Employment Statistics Survey U.S. Bureau of Labor Statistics

> 202-691-6555 Email CES



### **Current Employment Statistics Summary, July 2024**

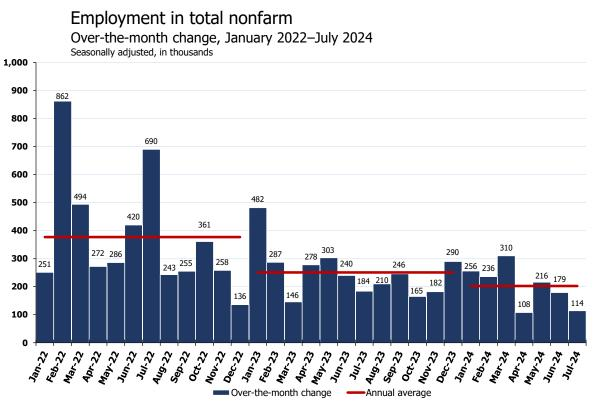
Nonfarm payroll employment edged up in July (+114,000), below the average monthly gain of 215,000 over the prior 12 months. Over the month, employment continued to trend up in health care, in construction, and in transportation and warehousing, while information lost jobs.

The employment change for May revised down from +218,000 to +216,000, and the change for June revised down from +206,000 to +179,000. On net, employment over these months is 29,000 lower than previously reported.

In July, average hourly earnings of all employees on private-sector payrolls rose by 8 cents, or 0.2 percent. Over the year, average hourly earnings have increased by 3.6 percent. In July, average weekly hours of all employees edged down by 0.1 hour to 34.2 hours.

### +57.000 Private Education and Health Services

Health care employment increased by 55,000 in July, compared with its average monthly gain of 63,000 over the prior 12 months. In July, home health care services (+22,000), hospitals (+20,000), and nursing and residential care facilities (+9,000) added jobs.



Bureau of Labor Statistics, Current Employment Statistics, August 02, 2024. Most recent 2 months of data are preliminary.

Social assistance employment continued to trend up in July (+9,000), below its prior 12month average monthly gain of 23,000.

#### +25,000 Construction

Employment in construction continued to trend up in July (+25,000), compared with the average monthly gain of 19,000 over the prior 12 months. In July, employment continued to

Summarv

Mining & Construction Logging

Manufacturing

Transp., Wholesale Warehousing

& Utilities

Trade:

Retail

Information

Professional & Business Activities Services

Financial

Private Education & Health

Services

Leisure & Hospitality

Other Services



### **Current Employment Statistics Survey Summary, July 2024**

trend up in specialty trade contractors (+19,000).

#### +23,000 Leisure and Hospitality

Employment in leisure and hospitality changed little in July (+23,000), in line with its average monthly gain over the prior 12 months (+26,000).

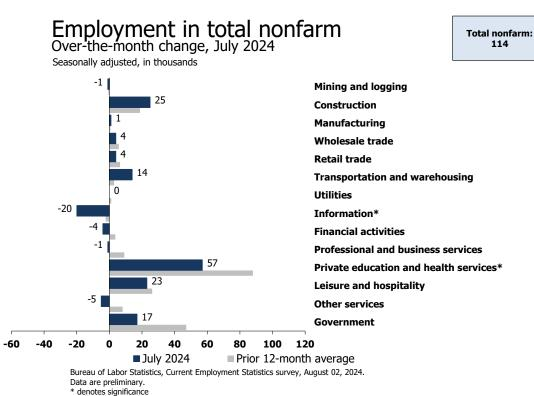
#### +17,000 Government

**CES Highlights** 

Government employment was little changed in July (+17,000). Job growth in government has slowed in recent months, following strong job growth in 2023 and the first quarter of 2024.

#### +14,000 Transportation and Warehousing

Employment in transportation and warehousing continued to trend up in July (+14,000), with gains in couriers and messengers (+11,000), warehousing and storage (+11,000), and support activities for transportation (+6,000). These gains were partially offset by a loss in transit and ground passenger transportation (-11,000). Since a recent low in January of this year, transportation and warehousing has added 119,000 jobs.



#### -20,000 Information

Information employment declined by 20,000 in July but has changed little over the year.

Summary Mining &

Logging

Construction Manufacturing

Trade: Transp., Wholesale Warehousing Retail & Utilities

Information

Professional & Business Services

Financial

Activities

Private Education

& Health

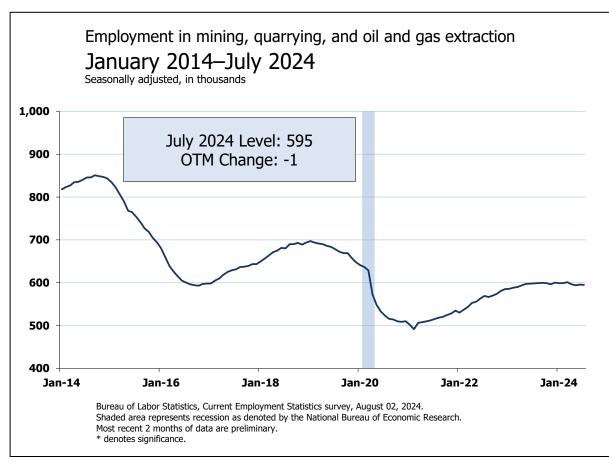
Services

Leisure & Hospitality Other

Services



### Mining and Logging



Employment in mining, quarrying, and oil and gas extraction changed little in July (-1,000).

Over the month, the North American rotary rig count\* decreased, while the average weekly price of West Texas Intermediate crude oil\*\* increased.

\*To access the North American rotary rigs: select the link named "North America Rotary Rig Count Report - New Report," go to the NAM Breakdown tab, and scroll to cell U7 ("Monthly chg").

\*\*To access West Texas Intermediate crude oil: select "EDIT GRAPH" and change the "Modify frequency" to "Weekly, Ending Friday." Above the graph, modify the date range to one year, including the 12<sup>th</sup> of the month.

Summary

Mining & Construction Logging

Manufacturing

Trade: Transp., Wholesale Warehousing Retail & Utilities

Information

Professional Financial & Business Activities Services

Private Education

Services

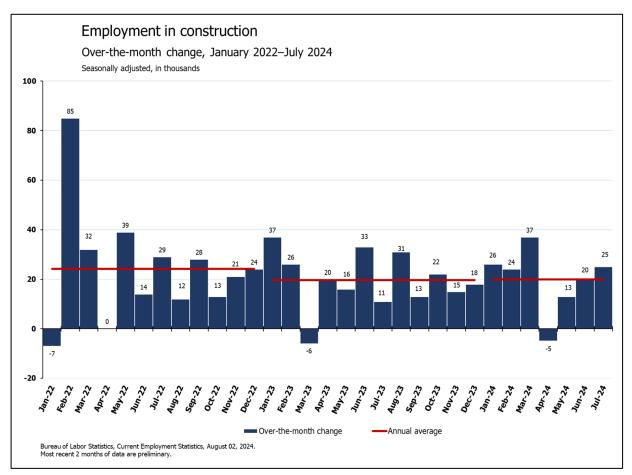
& Health

Leisure & Hospitality Services

Other



### Construction



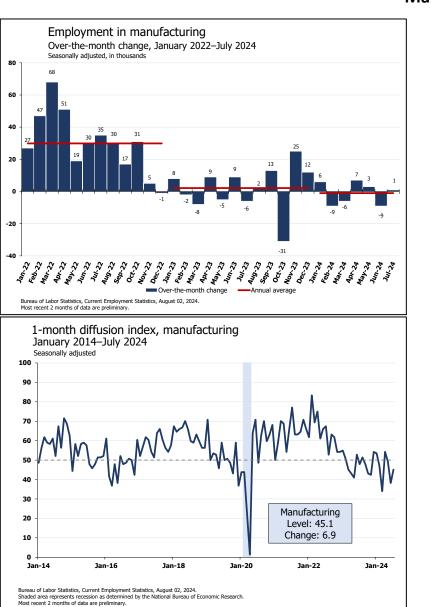
Employment in construction continued to trend up in July (+25,000), in line with the prior 12-month average monthly gain of 19,000.

Employment in specialty trade contractors continued to trend up in July (+19,000).

Residential construction-related indicators were mostly positive in recent months. The annual rates in <u>residential</u> <u>building permits</u> and <u>housing starts</u> increased, while <u>new residential sales</u> decreased in June. The <u>average 30-year</u> <u>fixed mortgage rate</u> decreased in July.

Private Trade: Professional Transp., Leisure & Mining & Financial Education Other Summary Construction Manufacturing Wholesale Warehousing Information & Business Government Logging Activities & Health Hospitality Services Retail & Utilities Services Services





### Manufacturing

Employment in manufacturing was flat in July (+1,000) and has shown little net change over the year.

The manufacturing 1-month diffusion index rose 6.9 to 45.1 in July (a number below 50 indicates that more manufacturing industries are losing jobs than are adding jobs).

In July, average hourly earnings for all employees in manufacturing, at \$34.06, changed little (+4 cents). Average hourly earnings for production employees rose by 13 cents to \$27.92.

In July, both average weekly hours of all employees and production and nonsupervisory employees fell by 0.2 hour to 39.9 hours and 40.6 hours, respectively. In July, average weekly overtime hours for all employees edged down by 0.1 hour to 2.8 hours, while average weekly overtime hours for production and nonsupervisory employees were unchanged at 3.6 hours.

Summary Mining & Construction Manufacturing

Trade: ring Wholesale Retail

Transp., Warehousing & Utilities

Information Financial Activities

Professional & Business Services Private Education & Health

Services

Leisure & Hospitality

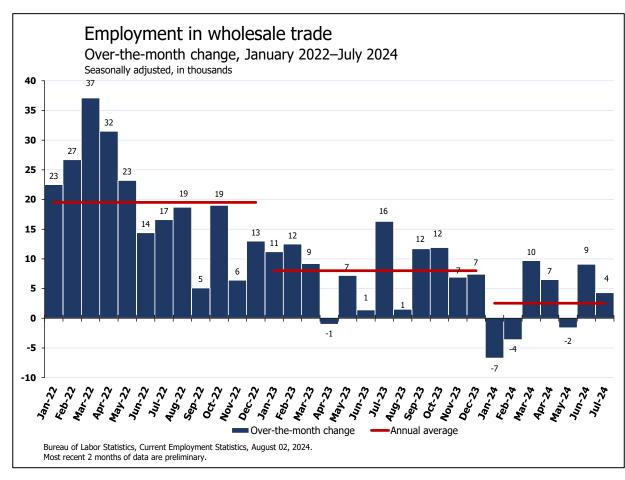
Government

Other

Services



### Wholesale Trade



In July, employment in wholesale trade changed little (+4,000). Over the most recent 12 months, wholesale trade has added 57,000 jobs.

Summary Mining & Logging

& Construction

Trade: Manufacturing Wholesale

Retail

Transp., Ie Warehousing & Utilities

Information

Financial Professional & Business

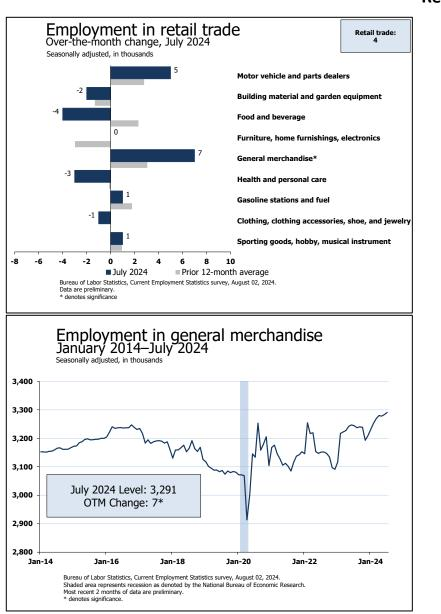
Professional & Business Services

Private Education L & Health H

Services

Leisure & Other Hospitality Services





**Retail Trade** 

Employment in retail trade changed little in July (+4,000), in line with its average monthly gain over the prior 12 months (+7,000).

General merchandise retailers added 7,000 jobs over the month, with warehouse clubs, supercenters, and other general merchandise retailers accounting for 6,000 of the gain.

Recent retail-related economic indicators are mixed. In July, the per-gallon price of <u>regular gasoline</u>\* increased, and both <u>Auto</u> <u>Sales</u> and <u>Retail Sales</u> decreased in June. In contrast, the <u>Consumer</u> <u>Confidence Index</u> increased in July, and the <u>Real Personal</u> <u>Consumption Expenditures</u> for goods increased in June.

\*The per-gallon price of regular gasoline is a weekly measure, and the over-the-month change reflects the difference in price for the week following the week of the 12<sup>th</sup> for both months.

Summary Mining & Logging

Construction Manufacturing

Trade: Transp., Wholesale Warehousing Retail & Utilities

Information

Financial Activities Professional & Business Services

nal Edu ess & I

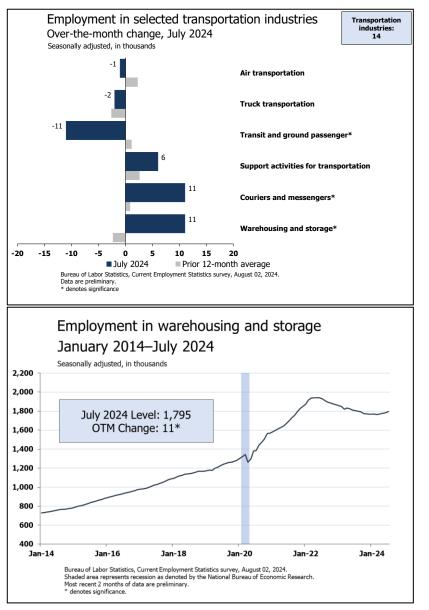
Private Education & Health

Services

Leisure & Hospitality Other

Services





### **Transportation and Warehousing**

Employment in transportation and warehousing continued to trend up in July (+14,000) and has expanded by 119,000 since a recent trough in January of this year.

In July, employment gains in couriers and messengers (+11,000), warehousing and storage (+11,000), and support activities for transportation (+6,000) more than offset a loss in transit and ground passenger transportation (-11,000).

Mining & Summary Construction Manufacturing Logging

Trade: Transp., Wholesale Warehousing Retail & Utilities

Information

Professional & Business Services

Financial

Activities

Private Education & Health

Services

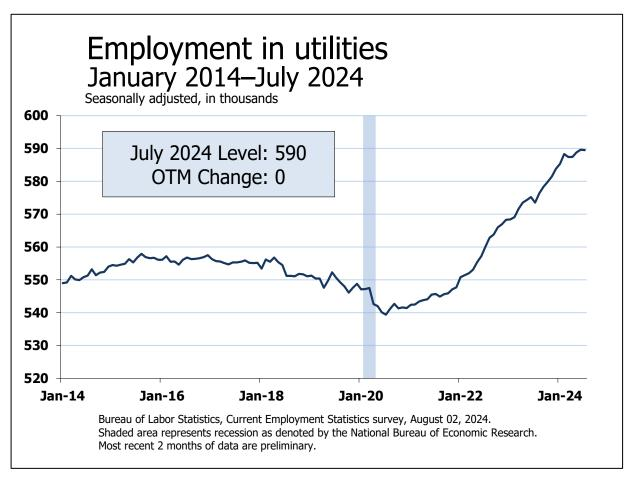
Leisure & Hospitality

Government Services

Other



### Utilities

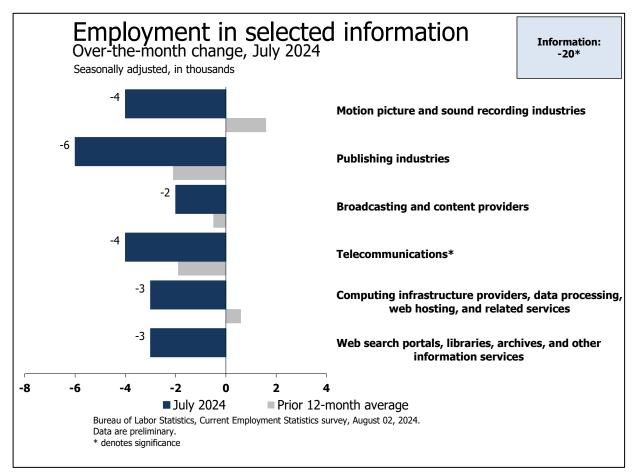


Employment in utilities was flat in July. The industry has gained 16,000 jobs over the most recent 12 months.

Private Trade: Professional Transp., Leisure & Mining & Financial Education Other Summary Construction Manufacturing Wholesale Warehousing Information & Business Government Logging Activities & Health Hospitality Services Retail & Utilities Services Services



### Information

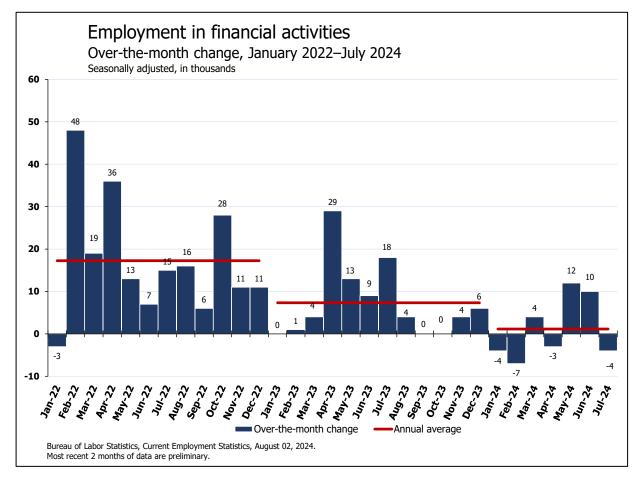


Employment in information declined by 20,000 in July but has changed little over the year.

Private Trade: Professional Transp., Mining & Financial Education Leisure & Other Summary Construction Manufacturing Wholesale Warehousing Information & Business Government Logging Activities & Health Hospitality Services Retail & Utilities Services Services

### **Financial Activities**

**CES** Highlights



**Employment in financial activities** changed little in July (-4,000) and has shown little change over the year. In July, commercial banking lost 4,000 jobs.

Mining & Summary Logging

Construction

Trade: Manufacturing Wholesale

Retail

Transp., Warehousing & Utilities

Financial Information Activities Professional & Business

Services

Private Education & Health

Services

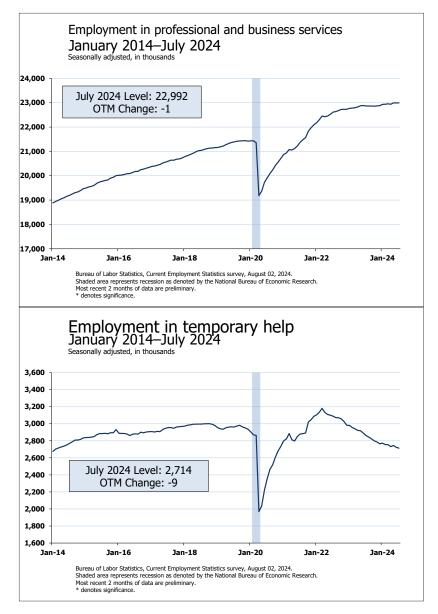
Leisure & Hospitality

Government Services

Other







### **Professional and Business Services**

Employment in professional and business services changed little in July (-1,000) and has shown little net change over the most recent 12 months.

Employment in temporary help services changed little in July (-9,000). Since reaching an employment peak in March 2022, temporary help services has shed 467,000 jobs, a decline of 14.7 percent. In July, employment in business support services declined by 7,000.

Trade: Mining & Summary Construction Manufacturing Wholesale Logging Retail

Transp., Warehousing & Utilities

Information

Financial

Activities

Professional & Business Services

Private Education & Health

Services

Leisure & Hospitality

Government Services

Other

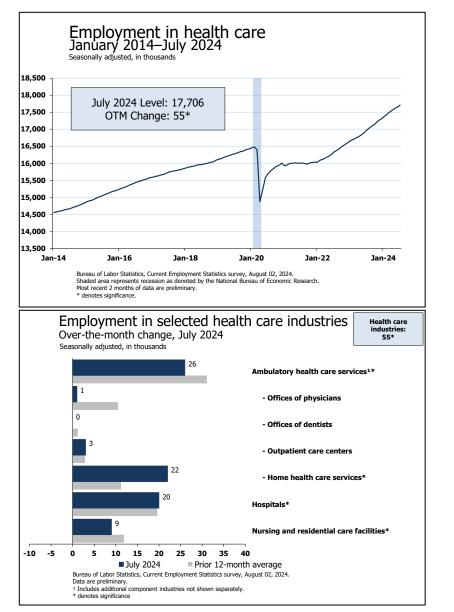
Mining &

Logging

Construction

Summarv





Manufacturing

Trade:

Wholesale

Retail

Transp.,

Warehousing

& Utilities

### **Private Education and Health Services**

Employment in health care increased by 55,000 in July, similar to the prior 12-month average monthly gain of 63,000.

Over the month, ambulatory health care services added 26,000 jobs, reflecting a gain of 22,000 in home health care services. Over the prior 12 months, home health care services had averaged gains of 11,000 jobs per month.

In July, employment increased in hospitals (+20,000) and in nursing and residential care facilities (+9,000).

Employment in social assistance continued its upward trend in July (+9,000) but at a slower pace than the average monthly gain over the prior 12 months (+23,000). In July, community food and housing and emergency and other relief services added 3,000 jobs.

Private

Education

& Health

Services

Leisure &

Hospitality

Other

Services

Government

Professional

& Business

Services

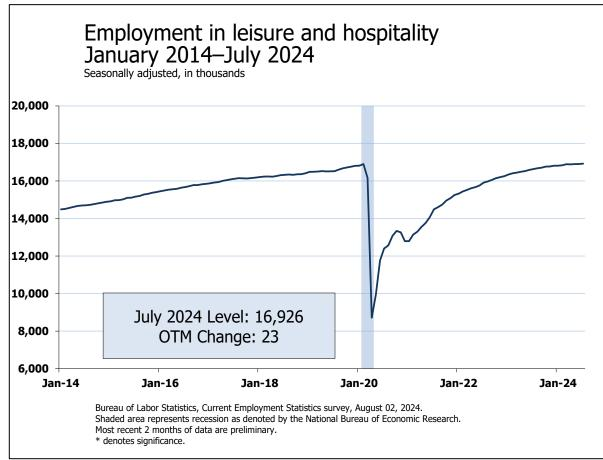
Financial

Activities

Information



### Leisure and Hospitality

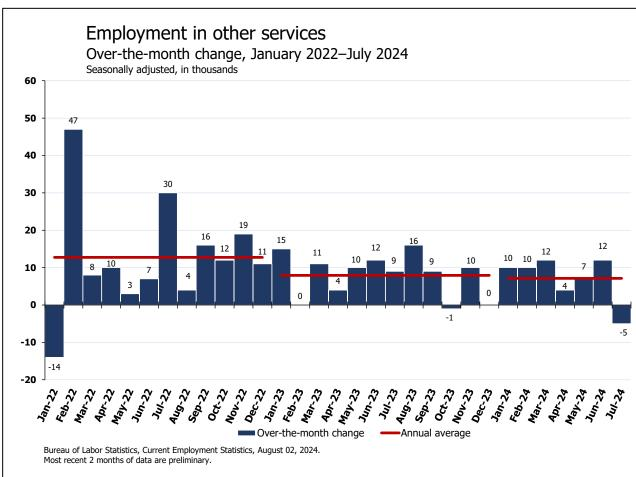


Employment in leisure and hospitality changed little in July (+23,000), in line with its prior 12-month average monthly gain of 26,000.

Private Trade: Professional Transp., Education Leisure & Mining & Financial Other Summary Construction Manufacturing Wholesale Warehousing Information & Business Government & Health Hospitality Logging Activities Services Retail & Utilities Services Services



### **Other Services**



Employment in other services changed little in July (-5,000). Industry employment is 27,000 below its February 2020 level.

Summary N

Mining & Construction

Trade: Manufacturing Wholesale Retail

: Transp., ale Warehousing & Utilities

Information

Professional & Business Services

Financial

Activities

Private Education

& Health

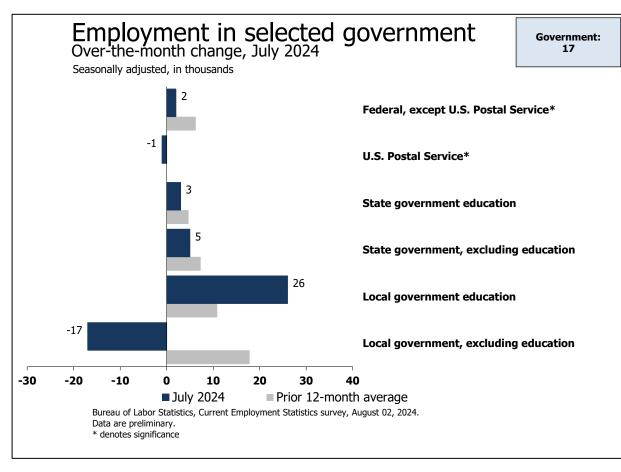
Services

Leisure & Hospitality

Other Services



### Government



Government employment was little changed in July (+17,000). Job growth in government has slowed in recent months, following larger job gains in 2023 and the first quarter of 2024.

Private Trade: Professional Transp., Mining & Financial Education Leisure & Other Summary Construction Manufacturing Wholesale Warehousing Information & Business Government Logging Activities & Health Hospitality Services Retail & Utilities Services Services

# **Current Employment Statistics Highlights**

# Detailed Industry Employment Analysis



Prepared by Staff of the National Estimates Branch Current Employment Statistics Survey U.S. Bureau of Labor Statistics

202-691-6555 Email CES Osman Alhassan Purva Desai Justin Dillane Katelynn Burns Kennedy Keller Hyun Lee Michael McCall Claire Mersol Patrycja Milewska Maria Ramos Rhiannon Sneeringer Lindsay Walk Carson Wilson

**CES Analysts**