
LABORATORY SAFETY SIGN / NFPA DIAMOND CREATOR

CLICK HYPERLINK ON THE TYPE OF SIGN (BELOW) THAT YOU WANT TO CREATE




ONLY



CHEMICALS
W/RATING = 4



+ BIOHAZARDS & RADIOACTIVE



Budbing Name:

Brown Lab Namber:

Brown Lab Namber:

Brown Lab Namber:

Night Place

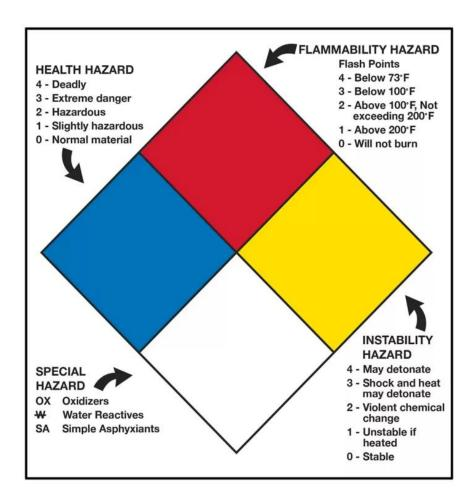
+ RADIOACTIVE

COMPLETING THE LABORATORY SAFETY SIGN

- Enter full building name and room/laboratory number on the sign.
- Enter the emergency contact information. The recommended emergency contacts for laboratories are the Principal Investigator and group Safety Coordinator.
- Mark the appropriate checks for personal protective equipment required in the area.
- Mark the appropriate checks for the hazards present in the laboratory. Note: when "other" is checked, indicate specifics in the "list specifics" column such as:
 - Water Reactive Material
 - Neurotoxins
 - o Biohazards (Indicate Biohazard classification, i.e. Minimal Hazard)
 - o Health, Flammability and/or Reactivity hazards rated 3 or above.
 - o Enter the date the sign was updated on.

To find the classification rating for a chemical, refer to the Safety Data Sheet (SDS), chemical label, or contact the EH&S Office.

LABORATORY SAFETY SIGN / NFPA DIAMOND CREATOR



NOTE: Post the highest NFPA classification rating present in the area regardless of amount For more information, see the <u>Laboratory and Workplace Safety Signs Program</u>