

# (12) United States Design Patent (10) Patent No.:

## Chamberlain

**US D581,150 S** 

### (45) **Date of Patent:**

\*\* Nov. 25, 2008

### (54) RECIPE BOX AND EASEL

Inventor: Joan Chamberlain, 3200 Main St., #3.5,

Dallas, TX (US) 75226

Term: 14 Years

(21) Appl. No.: 29/297,009

(22) Filed: Nov. 1, 2007

(51) LOC (8) Cl. ...... 03-01

(52) **U.S. Cl.** ..... **D3/201**; D19/91

D3/276, 290; 206/213, 8, 243.8, 278.9; D19/88-91; D6/420, 406.3, 553, 310-314, 419; 24/67.3, 24/67.5; 211/50; 248/447, 455, 460, 463, 248/464, 451-452, 450

See application file for complete search history.

### (56)**References Cited**

### U.S. PATENT DOCUMENTS

2,325,273	$\mathbf{A}$		7/1941	Pung
2,902,785	Α	*	9/1959	Nichols D19/91
4,420,270	$\mathbf{A}$		12/1983	Rossello
4,630,769	A		12/1986	Ball
D328,985	$\mathbf{S}$		9/1992	Sheldon
5,284,445	$\mathbf{A}$		2/1994	Dietterich et al.
5,324,076	Α		6/1994	Nieradka
5,339,950	$\mathbf{A}$		8/1994	Li
D380,610	$\mathbf{S}$	*	7/1997	Corrales D3/276
D381,197	$\mathbf{S}$	*	7/1997	Green et al D3/201
5,653,333	Α		8/1997	Webster
D388,263	S	*	12/1997	Amerault D6/419
D398,650	$\mathbf{S}$		9/1998	Shamoon
6,010,158	Α		1/2000	Croteau
6,164,976			12/2000	Wilson
D437,709	S		2/2001	Edstrom
6,217,075	В		4/2001	Tsai
D443,999	S		6/2001	Cable
D444,178	S		6/2001	Citron

D475,748	S	6/2003	Shamoon
6,637,774	B2	10/2003	Gaska
6,846,090	B1	1/2005	Smith
7,090,074	B2	8/2006	Isaacs
D533,596	S *	12/2006	Braddock et al D19/88
2005/0274852	A1	12/2005	Saez et al.

<sup>\*</sup> cited by examiner

Primary Examiner—Catherine R Oliver (74) Attorney, Agent, or Firm-Colin P. Cahoon; James R. Gourley; Carstens & Cahoon, LLP


### **CLAIM**

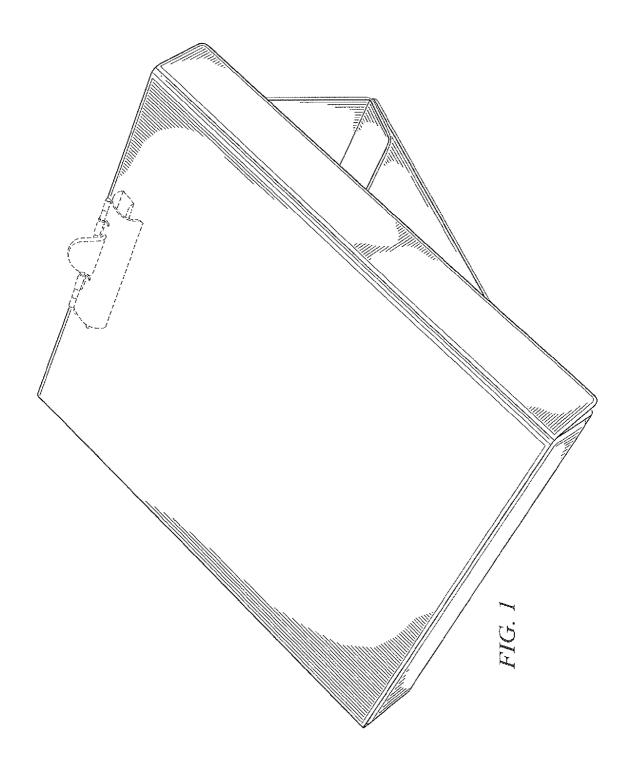
The ornamental design for a recipe box and easel, as shown and described.

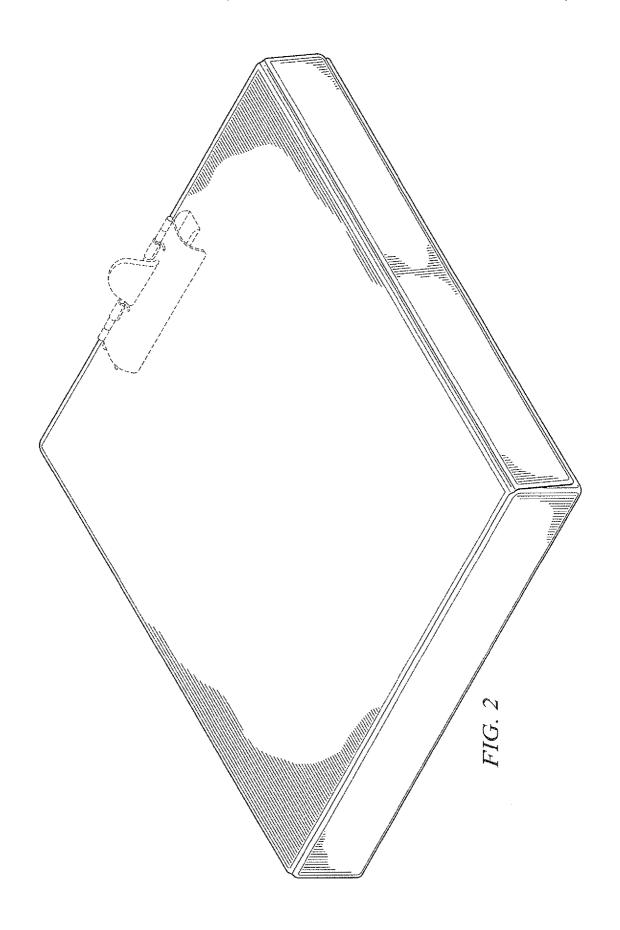
### DESCRIPTION

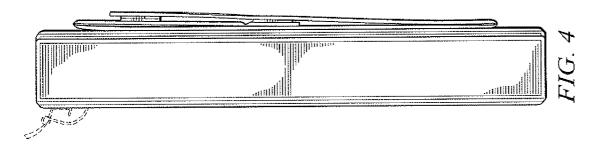
- FIG. 1 is a perspective view of the recipe box and easel of the present invention, with the easel extended;
- FIG. 2 is a perspective view of the recipe box and easel of the present invention, with the easel collapsed;
- FIG. 3 is a top plan view of the recipe box and easel of the present invention;
- FIG. 4 is a left side elevation view of the recipe box and easel of the present invention, with the right side elevation view being a mirror image of the left side;
- FIG. 5 is a bottom plan view of the recipe box and easel of the present invention;
- FIG. 6 is a perspective view of the recipe box and easel of the present invention, with the lid open; and,
- FIG. 7 is another perspective view of the recipe box and easel of the present invention, with the easel extended.
- The broken lines are for illustrative purposes only and form no part of the claimed design.

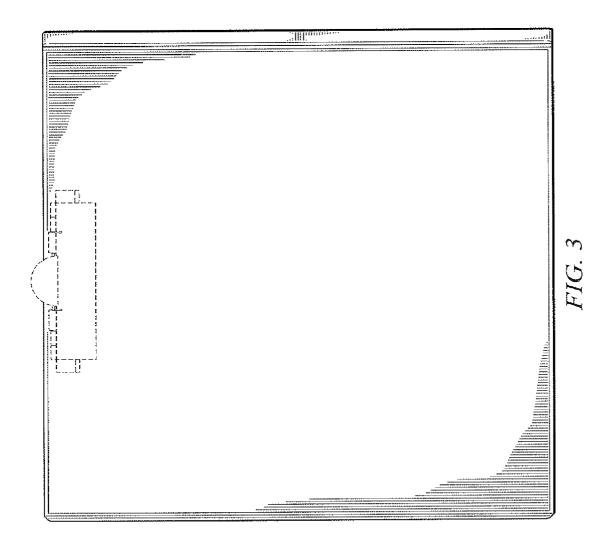
### 1 Claim, 6 Drawing Sheets














FIG. 5

