

# (12) United States Design Patent (10) Patent No.:

## Stephan

## US D463,503 S

(45) Date of Patent:

\*\* Sep. 24, 2002

(54) WINGED GAME MACHINE CABINET	(54)	WINGED	<b>GAME</b>	MACHINE	CABINET
----------------------------------	------	--------	-------------	---------	---------

(75) Inventor: Don Stephan, Carson City, NV (US)

Assignee: Konami Gami Gaming, Inc., Las

Vegas, NV (US)

Term: 14 Years

Appl. No.: 29/156,420

(22) Filed: Feb. 27, 2002

## Related U.S. Application Data

(62)	Division	of	application	No.	29/131,291,	filed	on	Oct.	17,
	2000.								

(51)		21 01	
1.51.1		21-01	

(52) U.S. Cl. ...... D21/325

D21/328, 369; 463/1-6, 36-38, 46, 47, 49-53, 13-17; 345/156, 418, 419; 74/471 XY; 273/148 B, 440, 459-461

### (56)References Cited

## U.S. PATENT DOCUMENTS

5,167,413 A	* 12/1992	Fulton 273/274
5,251,898 A	* 10/1993	Dickenson et al 273/143 R
D351,866 S	* 10/1994	Freels et al D21/325

5,820,460 A	* 10/1998	Fulton 463/13
D404,077 S	* 1/1999	Dickenson et al D21/325
D428,446 S	* 7/2000	Thomas D21/325
D428 035 S	* 8/2000	Thomas D21/325

<sup>\*</sup> cited by examiner

Primary Examiner—Prabhakar Deshmukh

(74) Attorney, Agent, or Firm—Sierra Patent Group, Ltd.

### CLAIM

The ornamental design for a winged game machine cabinet, as shown and described.

## DESCRIPTION

FIG. 1 is a perspective view of a first alternate embodiment of the winged game machine cabinet.

FIG. 2 is a perspective view of a second alternate embodiment of the winged game machine cabinet.

FIG. 3 is a perspective view of a third alternate embodiment of the winged game machine cabinet.


FIG. 4 is a perspective view of a forth alternate embodiment of the winged game machine cabinet.

FIG. 5 is a perspective view of a fifth alternate embodiment of the winged game machine cabinet; and,

FIG. 6 is a perspective view of a sixth alternate embodiment of the winged game machine cabinet.

The portions of the design not shown are disclaimed.

## 1 Claim, 6 Drawing Sheets






Fig. 1




Fig. 2




Fig. 3




Fig. 4




Fig. 5




Fig. 6