

US00D575583S

(12) United States Design Patent (10) Patent No.: Morgan

(54) DRINK BOTTLE WITH REVOLVING DOOR

- (75)Inventor: Linda S. Morgan, Oakmont, PA (US)
- Assignee: Leedsworld, Inc., New Kingston, PA (73) (US)
- (**) Term: 14 Years
- Appl. No.: 29/275,036 (21)
- (22) Filed: Dec. 11, 2006
- (51) LOC (8) Cl. 07-01
- U.S. Cl. D7/510; D7/509; D7/608 (52)
- (58)Field of Classification Search D7/392.1, D7/500, 509-511, 523, 533-536, 538, 608; 215/200, DIG. 7, 6; 220/592.16, 592.17, 220/703, 710.5, 711; D9/767, 773, 774, D9/776, 7, 600, 738, 743, 752, 702, 711, D9/744, 719, 540

See application file for complete search history.

(56)**References** Cited

U.S. PATENT DOCUMENTS

D100,412	\mathbf{S}	*	7/1936	Carp D9/744
D259,921	\mathbf{S}	*	7/1981	Hartmann D9/529
D284,941	\mathbf{S}	*	8/1986	Porteous D9/540
5,052,567	Α	*	10/1991	Colani 215/384
5,065,875	Α	*	11/1991	Balavich 215/10
D325,341	\mathbf{S}	*	4/1992	Balavich D9/744
D347,363	\mathbf{S}	*	5/1994	van de Velde D7/608
D381,575	S	*	7/1997	Mahlmann D9/691
D413,067	\mathbf{S}	*	8/1999	Haley D9/539
D431,969	\mathbf{S}	*	10/2000	Hurlbut D7/608
D433,337	\mathbf{S}	*	11/2000	Cautereels D9/539
D447,695	\mathbf{S}	*	9/2001	Lloyd D9/529
D471,764	\mathbf{S}	*	3/2003	Janky D7/510
D477,183	\mathbf{S}	*	7/2003	Janky D7/509
D480,312	\mathbf{S}	*	10/2003	Mungur et al D9/537
D507,174	S	*	7/2005	Katz et al D9/738
D530,290	\mathbf{S}	*	10/2006	Dupuis D14/125
				*

US D575,583 S (45) Date of Patent: ** Aug. 26, 2008

D548,086 S * 8/2007 Conway et al. D32/29.1

* cited by examiner

Primary Examiner—Philip Hyder Assistant Examiner-Cynthia Underwood (74) Attorney, Agent, or Firm-WolfBlock LLP

(57)CLAIM

I claim the ornamental design for a drink bottle with revolving door, as shown and described.

DESCRIPTION

FIG. 1 is a perspective view of a drink bottle with revolving door showing my new design;

FIG. 2 is the top view of a drink bottle with revolving door showing my new design;

FIG. 3 is a front view of the drink bottle with revolving door showing my new design;

FIG. 4 is a side view of the drink bottle with revolving door showing my new design;

FIG. 5 is a rear view of the drink bottle with revolving door showing my new design;

FIG. 6 is a bottom view of the drink bottle with revolving door showing my new design;

FIG. 7 is a perspective view of the drink bottle with revolving door in an open position showing my new design;

FIG. 8 is a front view of the drink bottle with revolving door in an open position showing my new design;

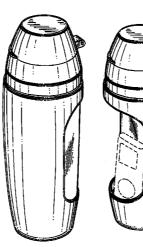
FIG. 9 is a side view of the drink bottle with revolving door in an open position showing my new design;

FIG. 10 is a rear view of the drink bottle with revolving door in an open position showing my new design; and,

FIG. 11 is a bottom view of the drink bottle with revolving door in an open position showing my new design.

The broken lines in the figures are for illustrative purposes only and form no part of the claimed design.

1 Claim, 10 Drawing Sheets




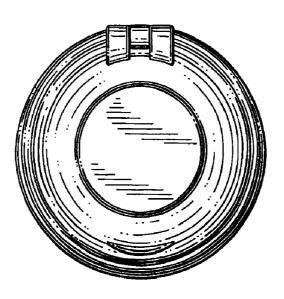


FIG.1





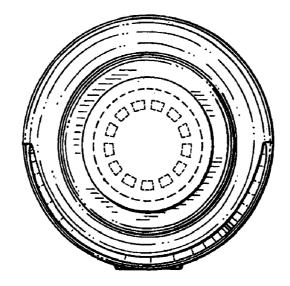
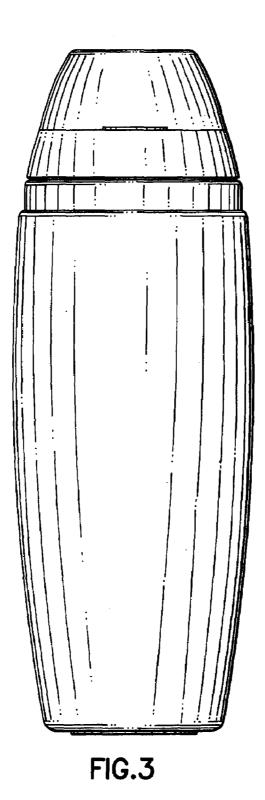
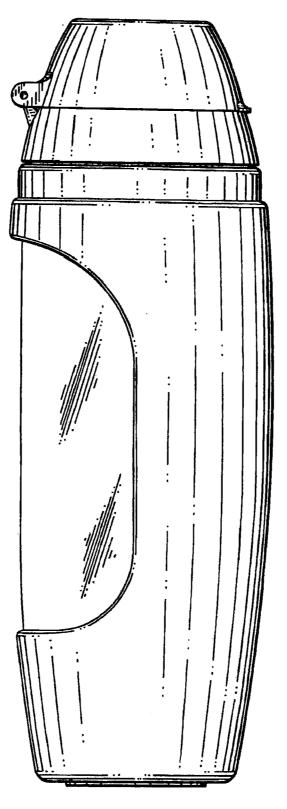


FIG.6







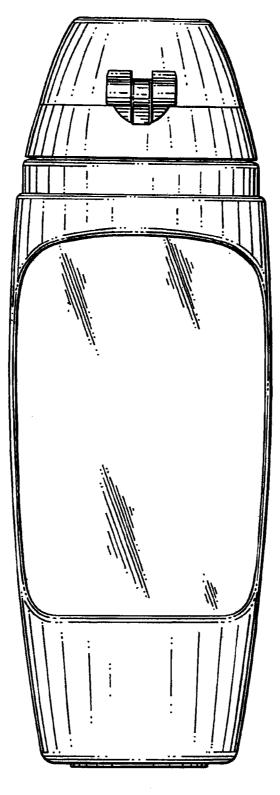


FIG.5


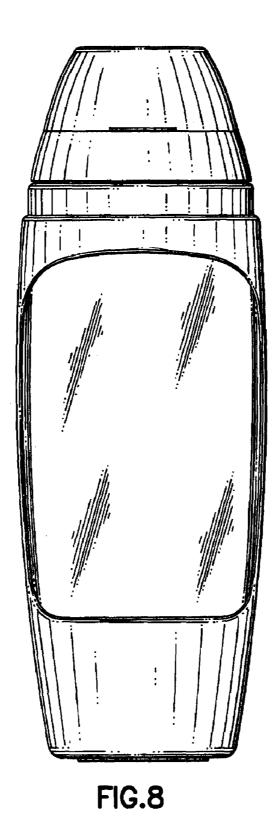
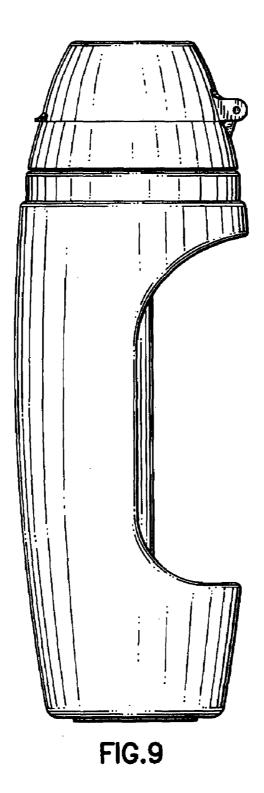
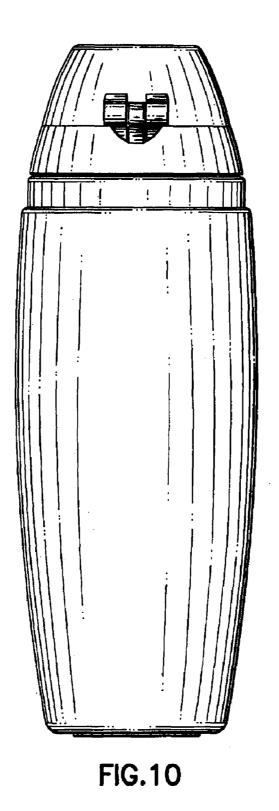


FIG.7







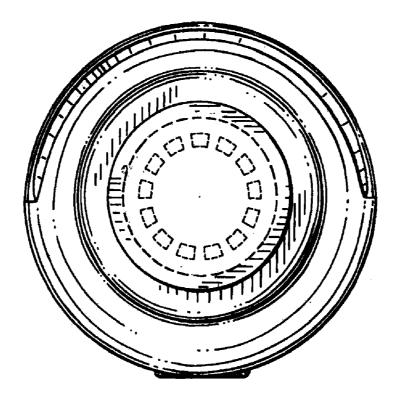


FIG.11