

US00D446189S

# (12) United States Design Patent (10) Patent No.: Lee (45) Date of Pat

## (10) Patent No.: US D446,189 S (45) Date of Patent: **\*\*** Aug. 7, 2001

### (54) POWER STRIP

- (75) Inventor: Kendrew Lee, Fremont, CA (US)
- (73) Assignee: Monster Cable Products, Inc., Brisbane, CA (US)
- (\*\*) Term: 14 Years
- (21) Appl. No.: 29/135,105
- (22) Filed: Jan. 4, 2001
- (51) LOC (7) Cl. ..... 13-03
- D8/359; 439/650, 651, 652, 653, 654, 954, 501, 502, 107, 142

#### (56) References Cited

#### **U.S. PATENT DOCUMENTS**

D. 350,940	*	9/1994	Rossman et al	D13/139.8
D. 400,175	*	10/1998	Okamoto	D13/139.7
6,179,665	*	1/2001	Rossman et al.	. 439/654

\* cited by examiner

Primary Examiner—Susan J. Lucas Assistant Examiner—Jennifer Rivard (74) Attorney, Agent, or Firm—LaRiviere, Grubman & Payne, LLP

## (57) **CLAIM**

The ornamental design for a power strip, as shown.

## DESCRIPTION

A portion of the disclosure of this design patent document contains material which is subject to copyright protection. The copyright owner has no objection to the facsimile reproduction by anyone of the patent document or the patent disclosure, as it appears in the U.S. Patent and Trademark Office patent files or records, but otherwise reserves all copyright rights whatsoever.

FIG. 1 is a perspective view of a power strip, in accordance with the present invention.

FIG. 2 is a plan view of a power strip, in accordance with the present invention.

FIG. **3** is an underside view of a power strip, in accordance with the present invention.

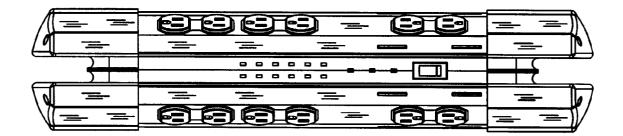
FIG. 4 is a side view of a power strip, in accordance with the present invention.

FIG. 5 is a corresponding side view of a power strip, in accordance with the present invention.

FIG. 6 is a rear view of a power strip, in accordance with the present invention; and,

FIG. 7 is a frontal view of a power strip, in accordance with the present invention.

#### 1 Claim, 2 Drawing Sheets



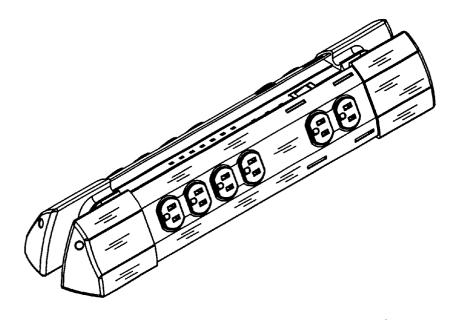


FIG. I

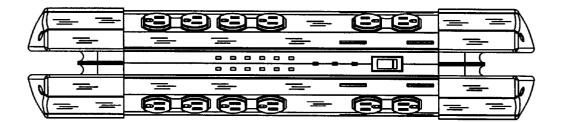


FIG. 2

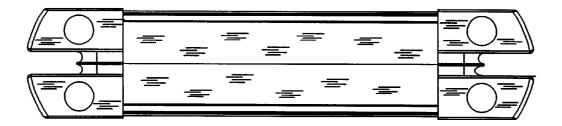


FIG. 3

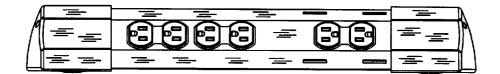


FIG. 4

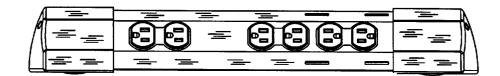


FIG. 5

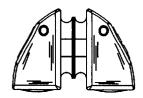




FIG. 6

FIG. 7