

# Time Bounds for Real-Time Process Control in the Presence of Timing Uncertainty\*

Hagit Attiya and Nancy A. Lynch  
Laboratory for Computer Science  
MIT  
Cambridge, MA 02139

JULY 10, 1989

## Abstract

A timing-based variant of the *mutual exclusion* problem is considered. In this variant, only an upper-bound,  $m$ , on the time it takes to release the resource is known, and no explicit signal is sent when the resource is released; furthermore, the only mechanism to measure real time is an inaccurate clock, whose tick intervals take time between two constants,  $c_1 \leq c_2$ .

When control is centralized it is proved that

$$n \cdot c_2 (\lfloor (m+l)/c_1 \rfloor + 1) + l$$

is an exact bound on the worst case response time for any such algorithm, where  $n$  is the number of contenders for the resource and  $l$  is an upper bound on process step time. On the other hand, when control is distributed among processes connected via communication lines with an upper bound,  $d$ , for message delivery time, it is proved that

$$n [c_2 (\lfloor (m+l)/c_1 \rfloor + 1) + d + c_2 + 2l]$$

is an upper bound. A new technique involving *shifting* and *shrinking* executions is combined with a careful analysis of the best allocation policy to prove a corresponding lower bound of

$$n \cdot c_2(m/c_1) + (n-1)d.$$

These combinatorial results shed some light on modeling and verification issues related to real-time systems.

**Keywords:** distributed systems, I/O automata, process control, real-time systems, resource allocation, timed I/O automata, time bounds.

---

\*This work was supported by ONR contract N0014-85-K-0168, by NSF contract CCR-8611442, and by DARPA contracts N00014-83-K-0125.

# 1 Introduction

An important area of computer applications is real-time process control, in which a computer system interacts with a real-world system in order to guarantee certain desirable real-world behavior. In most interesting cases, the real-world requirements involve timing properties, and so the behavior of the computer system is required to satisfy certain timing constraints. In order to be able to guarantee timing constraints, the computer system must satisfy some assumptions about time - for example, its various components should operate at known speeds.

It is clear that good theoretical work in the area of real-time systems is necessary. In the past few years, several researchers have proposed new frameworks for specifying requirements of such systems, describing implementations, and proving that the implementations satisfy the requirements. These frameworks are based on, among others, finite state machines ([D85]), weakest precondition methods ([H81]), first-order logic ([JM86, JM87]), temporal logic ([BH81]), Petri nets ([CR83, LS87, S77]), and process algebra ([HGR87, KSRGA88, ZLG89]). Work is still needed in evaluating and comparing the various models for their usefulness in reasoning about important problems in this area and perhaps in developing new models if these prove to be inadequate.

Work is also needed in developing the complexity theory of such systems; very little work has so far been done in this area. An example of the kind of work needed is provided by the theory of asynchronous concurrent systems. That theory contains many combinatorial results that show what can and cannot be accomplished by asynchronous systems; for tasks that can be accomplished, other combinatorial results determine the inherent costs. In addition to their individual importance, these results also provide a testbed for evaluating modeling decisions and a stimulus for the development of algorithm verification techniques. Similar results should be possible for real-time systems. Some examples of complexity results that have already been obtained for real-time systems are the many results on clock synchronization, including [DHS86, HMM85, L78, LL84, WL88] (see [SWL88] for a survey).

In this paper, we embark on a study of complexity results for real-time systems. We begin this study by considering timing-based variations of certain problems that have previously been studied in asynchronous concurrent systems. In particular, in this paper, we study a variant of the *mutual exclusion problem*. This problem is one of the fundamental problems in distributed computing; it serves as an abstraction of a large class of *hazard avoidance* problems. We note that this particular problem appears in the real-time computing literature (cf. [JM87]) as the "nuclear reactor problem". There, operators push different buttons to request the motion of different control rods in the same nuclear reactor. It is undesirable to have more than one control rod moving at the same time, presumably since in that case the nuclear reaction might be slowed down too much.

More specifically, we consider a system consisting of some number,  $n$ , of identical moving parts (e.g., control rods), no two of which are supposed to move at the same time. An operator associated with each moving part can request permission for the associated part to move by pushing a button that sends a *REQUEST* signal to the computer system. The system responds

with *GRANT* signals; each *GRANT* signal gives permission to the designated moving part to move, but such motion is expected to be finished no more than a fixed time,  $m$ , later. The system is only supposed to issue a *GRANT* signal when it knows that it is safe to move the corresponding moving part, i.e., at least real time  $m$  has elapsed since the last *GRANT* signal. We assume, for simplicity, that a *REQUEST* signal is only issued by a particular operator if any preceding *REQUEST* by that operator has already been satisfied (by a corresponding *GRANT* signal). Our goal is to minimize the worst-case time between a *REQUEST* signal and the corresponding *GRANT* signal, i.e., the *worst-case response time*.

The computer system might consist of a single process running on a dedicated processor or might be a distributed system running on separate processors communicating over a message system. Solving the problem efficiently requires the computer system to make accurate estimates of the elapsed time since the last *GRANT* signal; the difficulty, however, is that the computer system only has inaccurate information about time, as given by inaccurate clock components within the system and by estimates of the time required for certain events. Specifically, the only information about time that the computer system has is the following:

1. the knowledge that a moving part will stop moving within time  $m$  after a *GRANT* signal,
2. the knowledge that the time between successive ticks of any clock is always in the interval  $[c_1, c_2]$ , for known constants  $c_1$  and  $c_2$ , where  $0 < c_1 \leq c_2$ ,
3. the knowledge that the time between successive steps of any process within the computer system is always in the interval  $[0, l]$ , for a known constant  $l, 0 \leq l$ , and
4. (if the system is distributed) the knowledge that the time to deliver the oldest message in each channel is no greater than a known constant  $d, 0 \leq d$ .

In the cases we have in mind, we suppose that  $l \ll c_1 < c_2 \ll d \ll m$ , but we state explicitly any assumptions that we require about relative sizes of the various constants.

One way in which our problem differs from the mutual exclusion problem usually studied in asynchronous systems is that we do not assume that an explicit signal is conveyed to the computer system when a moving part stops moving; the only information the system has about the completion of the critical activity is based on its estimates of the elapsed time. It is fairly typical for real-time systems to use time estimates in order to make deductions about real-world behavior. The results of this paper indicate some of the costs that result from using such estimates.

We obtain the following results. First, we consider a centralized computer system, consisting of just a single process with a local clock. For that case, we show that

$$n \cdot c_2 (\lfloor (m + l)/c_1 \rfloor + 1) + l$$

is an *exact* bound on the worst-case response time for the timing-based mutual exclusion problem. The upper bound result arises from a careful analysis of a simple FIFO queue algorithm,

while the matching lower bound result arises from explicitly constructing and “retiming” executions to obtain a contradiction.

We then consider the distributed case, which is substantially more complicated. For that case, we obtain very close (but not exact) bounds: an upper bound of

$$n [c_2 (\lfloor (m+l)/c_1 \rfloor + 1) + d + c_2 + 2l]$$

and a lower bound of

$$n \cdot c_2(m/c_1) + (n - 1)d .$$

Assuming that the parameters have the relative sizes described earlier, e.g., that  $d$  is much larger than  $l$ ,  $c_1$  and  $c_2$ , the gap between these two bounds is just slightly more than a single message delay time. The upper bound arises from a simple token-passing algorithm, while the lower bound proof employs a new technique of shifting some of the events happening at a process while carefully retiming other events.

The model that we use for proving our results is the I/O automaton model [LT87], which has been extended recently to include timing [MMT88]. As noted earlier, many people are working on the development of other models and frameworks for reasoning about real-time systems. The most popular way of evaluating such frameworks involves their application to the specification and verification of substantial examples of practical utility. This paper, however, suggests a complementary approach. Since a framework for real-time processing should allow proof of combinatorial upper and lower bound and impossibility results, in addition to allowing specification and verification of systems, careful proofs of combinatorial results such as those in this paper should teach us a good deal about the appropriateness of a model for real-time processing.

The rest of this paper is organized as follows. Section 2 presents the timed I/O automaton model. Section 3 contains the general statement of the problem to be solved. Section 4 contains our results for the centralized case, Section 5 contains our results for the distributed case, and Section 6 contains some discussion and open problems.

## 2 Model and Definitions

### 2.1 I/O Automata

An *I/O automaton* consists of the following components: a set of *actions*, classified as *output*, *input* and *internal*, a set of *states*, including a distinguished subset called the *start states*, a set of (*state*, *action*, *state*) triples called *steps*, and a *partition* of the *locally controlled* (output and internal) actions into equivalence classes. An action  $\pi$  is said to be *enabled* in a state  $s'$  provided that there is a step of the form  $(s', \pi, s)$ . An automaton is required to be *input*

*enabled*, which means that every input action must be enabled in every state. The partition groups actions together that are to be thought of as under the control of the same underlying process.

Concurrent systems are modeled by compositions of I/O automata, as defined in [LT87]. In order to be composed, automata must be *strongly compatible*; this means that no action can be an output of more than one component, that internal actions of one component are not shared by any other component, and that no action is shared by infinitely many components. The result of such a composition is another I/O automaton. The *hiding* operator can be applied to reclassify output actions as *internal* actions.

We refer the reader to [LT87] for a complete presentation of the model and its properties.

## 2.2 Timed Automata

We augment the I/O automaton model as in [MMT88] to allow discussion of timing properties. Namely, a *timed I/O automaton* is an I/O automaton with an additional component called a *boundmap*. The boundmap associates a closed subinterval of  $[0, \infty]$  with each class in the automaton's partition; to avoid certain boundary cases we assume that the lower bound of each interval is not  $\infty$  and the upper bound is nonzero. This interval represents the range of possible differences between successive times at which the given class gets a chance to perform an action. We sometimes use the notation  $b_\ell(C)$  to denote the lower bound assigned by boundmap  $b$  to class  $C$ , and  $b_u(C)$  for the corresponding upper bound.

A *timed sequence* is a sequence of alternating states and (action,time) pairs:

$$s_0, (\pi_1, t_1), s_1, (\pi_2, t_2) \dots$$

Define  $t_0 = 0$ . The times are required to be nondecreasing, i.e., for any  $i \geq 1$  for which  $t_i$  is defined,  $t_i \geq t_{i-1}$ , and if the sequence is infinite then the times are also required to be unbounded. For any finite timed sequence  $\alpha$  define  $t_{end}(\alpha)$  to be the time of the last event in  $\alpha$ , if  $\alpha$  is nonempty, or 0, if  $\alpha$  is empty; for an infinite timed sequence  $\alpha$ ,  $t_{end}(\alpha) = \infty$ .

A timed sequence is said to be a *timed execution* of a timed automaton  $A$  with boundmap  $b$  provided that when the time components are removed, the resulting sequence is an execution of the I/O automaton underlying  $A$ , and it satisfies the following conditions for each class  $C$  of the partition of  $A$  and every  $i$ :

1. Suppose  $b_u(C) < \infty$ . If some action in  $C$  is enabled in  $s_i$  and one of the following holds: either  $i = 0$  or no action in  $C$  is enabled in  $s_{i-1}$  or  $\pi_i$  is in  $C$ , then there exists  $j > i$  with  $t_j \leq t_i + b_u(C)$  such that either  $\pi_j$  is in  $C$  or no action of  $C$  is enabled in  $s_j$ .
2. If some action in  $C$  is enabled in  $s_i$  and either  $i = 0$  or no action in  $C$  is enabled in  $s_{i-1}$  or  $\pi_i$  is in  $C$ , then there does not exist  $j > i$  with  $t_j < t_i + b_\ell(C)$  and  $\pi_j$  in  $C$ .

The first condition says that, starting from when an action in  $C$  occurs or first becomes enabled, within time  $b_u(C)$  either some action in  $C$  occurs or there is a point at which no such action is enabled. The second condition says that, again starting from when an action in  $C$  occurs or first becomes enabled, no action in  $C$  can occur before time  $b_\ell(C)$  has elapsed. The third condition merely requires that the steps taken by the automaton are indeed legal.

Note that the definition of a timed execution includes a liveness condition (in 1.) in addition to safety conditions (in both 1. and 2.). For finite timed sequences, it is sometimes interesting to consider only the safety properties. Thus, we define a weaker notion, as follows. A finite timed sequence is said to be a *timed semi-execution* provided that when the time components are removed, the resulting sequence is an execution of the I/O automaton underlying  $A$ , and it satisfies the following conditions, for every class  $C$  and  $i$ .

1. Suppose  $b_u(C) < \infty$ . If some action in  $C$  is enabled in  $s_i$  and one of the following holds: either  $i = 0$  or no action in  $C$  is enabled in  $s_{i-1}$  or  $\pi_i$  is in  $C$ , then either  $t_{end}(\alpha) \leq t_i + b_u(C)$  or there exists  $j > i$  with  $t_j \leq t_i + b_u(C)$  such that either  $\pi_j$  is in  $C$  or no action of  $C$  is enabled in  $s_j$ .
2. Condition 2. above.

Intuitively, timed semi-executions represent sequences in which the safety conditions described by the boundmap are not violated. The following lemmas say that such a sequence can be extended to a timed execution in which the liveness conditions described by the boundmap are also satisfied.

**Lemma 2.1** *If  $\alpha$  is a timed semi-execution of a timed automaton  $A$  and no locally controlled action of  $A$  is enabled in the final state of  $\alpha$ , then  $\alpha$  is a timed execution of  $A$ .*

**Proof:** Straightforward. ■

**Lemma 2.2** *Let  $\{\alpha_i\}_{i=1}^\infty$  be a sequence of timed semi-executions of a timed automaton  $A$  such that*

1. *for any  $i \geq 1$ ,  $\alpha_i$  is a prefix of  $\alpha_{i+1}$ , and*
2.  *$\lim_{i \rightarrow \infty} t_{end}(\alpha_i) = \infty$ .*

*Then there exists an infinite timed execution  $\alpha$  of  $A$  such that for any  $i \geq 1$ ,  $\alpha_i$  is a prefix of  $\alpha$ .*

**Proof:** Straightforward. ■

**Lemma 2.3** *Let  $A$  be a timed automaton having finitely many classes in its partition, and let  $\alpha$  be a timed semi-execution of  $A$ . Then there is a timed execution  $\alpha'$  of  $A$  that extends  $\alpha$ , such that only events from classes with finite upper bound occur in  $\alpha'$  after  $\alpha$ .*

**Proof:** First, for each class  $C$  and each finite timed semi-execution  $\beta$ , we define a time  $deadline(\beta, C)$  to represent the latest time after the end of  $\beta$  by which an action of  $C$  must occur in order to satisfy the liveness requirements. The definition is by induction on the number of events in  $\beta$ . In the base case  $\beta$  consists of a single start state,  $s_0$ , and we define, for any class  $C$  such that some action in  $C$  is enabled in  $s_0$ ,  $deadline(\beta, C) = b_u(C)$ . Otherwise, let  $deadline(\beta, C) = \infty$ . Let

$$\beta = s_0, (\pi_1, t_1), s_1, \dots, (\pi_j, t_j), s_j$$

and assume we have defined  $deadline$  for all finite timed semi-executions with  $j - 1$  events. Denote

$$\beta' = s_0, (\pi_1, t_1), s_1, \dots, (\pi_{j-1}, t_{j-1}), s_{j-1}.$$

Let  $\pi_j \in C$ ; then  $deadline(\beta, C) = t_j + b_u(C)$  if some action in  $C$  is enabled in  $s_j$ , and  $deadline(\beta, C) = \infty$ , otherwise. For any class  $D \neq C$ ,  $deadline(\beta, D) = t_j + b_u(D)$  if some action in  $D$  is enabled in  $s_j$  and no action in  $D$  is enabled in  $s_{j-1}$ ; if some action in  $D$  is enabled in  $s_j$  and also some action in  $D$  is enabled in  $s_{j-1}$ , then  $deadline(\beta, D) = deadline(\beta', D)$ ; if no action in  $D$  is enabled in  $s_j$ , then  $deadline(\beta, D) = \infty$ .<sup>1</sup>

We construct  $\alpha'$  as the limit of a sequence  $\{\alpha_i\}_{i=1}^{\infty}$  of timed semi-executions, where  $\alpha_1 = \alpha$ . Starting from  $\alpha_i$ , we define  $\alpha_{i+1}$  as follows. Let  $C$  be a class that has an action enabled in the final state of  $\alpha_i$ , for which the value of  $deadline(\alpha_i, C)$  is minimum among all such classes. Then  $\alpha_{i+1}$  is obtained from  $\alpha_i$  by appending a single enabled action from  $C$ , occurring at time  $deadline(\alpha_i, C)$ . If there is no such class, then we define  $\alpha_{i+1} = \alpha_i$ . Clearly,  $\alpha_i$  is a timed semi-execution.

It remains to verify that  $\alpha'$ , the limit of the  $\alpha_i$ , is a timed execution. There are three cases.

1.  $\alpha'$  is a finite sequence. Then  $\alpha' = \alpha_i$  for some  $i$  such that no action in any class is enabled in the final state of  $\alpha_i$ . Then Lemma 2.1 implies that  $\alpha'$  is a timed execution.
2.  $\alpha'$  is an infinite execution in which the time component is unbounded. Then Lemma 2.2 implies that  $\alpha'$  is a timed execution.
3.  $\alpha'$  is an infinite execution in which the time component is bounded. The facts that there are only finitely many classes and the values of  $b_u(C)$  are nonzero imply that there is some bound  $\epsilon > 0$  such that  $t_{end}(\alpha_{i+1}) \geq t_{end}(\alpha_i) + \epsilon$  for all  $i$ . This implies that this case cannot occur.

---

<sup>1</sup>These rules are similar to the rules given for maintaining the variable  $Ltime(C)$  in the  $time(A)$  definition in the following subsection.

■

For any timed execution or semi-execution  $\alpha$  we define  $sched(\alpha)$  to be the sequence of (action,time) pairs occurring in  $\alpha$ , i.e.,  $\alpha$  with the states removed. We say that a sequence of (action,time) pairs is a *timed schedule* of  $A$  if it is  $sched(\alpha)$ , where  $\alpha$  is a timed execution of  $A$ . We also define  $beh(\alpha)$  to be the subsequence of  $sched(\alpha)$  consisting of external (input and output) actions and associated times, and say that a sequence of (action,time) pairs is a *timed behavior* of  $A$  if it is  $beh(\alpha)$ , where  $\alpha$  is a timed execution of  $A$ .

Definitions for composing timed automata to yield another timed automaton, analogous to those for I/O automata, are developed in [MMT88]. We model real-time systems as compositions of timed automata. (Real-time systems were also modeled in this way in [L88].)

### 2.3 Adding Time Information to the States

We would like to use standard proof techniques such as invariant assertions to reason about timed automata. In order to do this, we find it convenient to define an ordinary I/O automaton  $time(A)$  corresponding to a given timed automaton  $A$ . This new automaton has the timing restrictions of  $A$  built into its state, in the form of predictions about when the next event in each class will occur. Thus, given any timed I/O automaton  $A$  having boundmap  $b$ , the *ordinary* I/O automaton  $time(A)$  is defined as follows.

The automaton  $time(A)$  has actions of the form  $(\pi, t)$ , where  $\pi$  is an action of  $A$  and  $t$  is a nonnegative real number. Each of its states consists of a state of  $A$ , augmented with a time called  $Ctime$  and, for each class  $C$  of the partition, two times,  $Ftime(C)$  and  $Ltime(C)$ .  $Ctime$  (the “current time”) represents the time of the last preceding event, initially 0. The  $Ftime(C)$  and  $Ltime(C)$  components represent, respectively, the first and last times at which an action in class  $C$  is scheduled to be performed (assuming some action in  $C$  stays enabled). (We use record notation to denote the various components of the state of  $time(A)$ ; for instance,  $s.Astate$  denotes the state of  $A$  included in state  $s$  of  $time(A)$ .) More precisely, each initial state of  $time(A)$  consists of an initial state  $s$  of  $A$ , plus  $Ctime = 0$ , plus values of  $Ftime(C)$  and  $Ltime(C)$  with the following properties. If there is an action in  $C$  enabled in  $s$ , then  $Ftime(C) = b_\ell(C)$  and  $Ltime(C) = b_u(C)$ . Otherwise,  $Ftime(C) = 0$  and  $Ltime(C) = \infty$ .

If  $(\pi, t)$  is an action of  $time(A)$ , then  $(s', (\pi, t), s)$  is a step of  $time(A)$  exactly if the following conditions hold.

1.  $(s'.Astate, \pi, s.Astate)$  is a step of  $A$ .
2.  $s'.Ctime \leq t = s.Ctime$ .
3. If  $\pi$  is a locally controlled action of  $A$  in class  $C$ , then
  - (a)  $s'.Ftime(C) \leq t \leq s'.Ltime(C)$ ,

- (b) if some action in  $C$  is enabled in  $s.Astate$ , then  $s.Ftime(C) = t + b_\ell(C)$  and  $s.Ltime(C) = t + b_u(C)$ , and
  - (c) if no action in  $C$  is enabled in  $s.Astate$ , then  $s.Ftime(C) = 0$  and  $s.Ltime(C) = \infty$ .
4. For all classes  $D$  such that  $\pi$  is not in class  $D$ ,
- (a)  $t \leq s'.Ltime(D)$ ,
  - (b) if some action in  $D$  is enabled in  $s.Astate$  and some action in  $D$  is enabled in  $s'.Astate$  then  $s'.Ftime(D) = s'.Ltime(D)$  and  $s.Ltime(D) = s'.Ltime(D)$ .
  - (c) if some action in  $D$  is enabled in  $s.Astate$  and no action in  $D$  is enabled in  $s'.Astate$  then  $s.Ftime(D) = t + b_\ell(D)$  and  $s.Ltime(D) = t + b_u(D)$ , and
  - (d) if no action in  $D$  is enabled in  $s.Astate$ , then  $s.Ftime(D) = 0$  and  $s.Ltime(D) = \infty$ .

Note that property 4(a) ensures that an action does not occur if any other class has an action that must be scheduled first. The partition classes of  $time(A)$  are derived one-for-one from the classes of  $A$  (although we will not need them in this paper).

The finite executions of  $time(A)$ , when the states are projected onto their  $Astate$  components, are exactly the same as the *finite* prefixes of the timed executions of  $A$ . This implies that safety properties of a timed automaton  $A$  can be proved by proving them for  $time(A)$ , e.g., using invariant assertions.

### 3 Problem Statement

For either the centralized or distributed case, we assume that there are  $n$  modules called *moving parts*,  $n$  modules called *operators*, plus some modules comprising the *computer system*. The actions of the complete system, exclusive of any internal actions of the computer system, are  $REQUEST(i)$ ,  $GRANT(i)$  and  $FINISH(i)$ , for  $0 \leq i \leq n-1$ . Each *operator*( $i$ ) has input action  $GRANT(i)$  and output action  $REQUEST(i)$ . Each *movingpart*( $i$ ) has input action  $GRANT(i)$  and output action  $FINISH(i)$ . The *computer system* has input actions  $REQUEST(i)$  for all  $i$  and output actions  $GRANT(i)$  for all  $i$ . See Figure 1.

Let *movingpart*( $i$ ) be a particular timed automaton with the given signature, having a state consisting of one component, GRANTED, a Boolean variable, initially *false*.

$GRANT(i)$

Effect:

GRANTED := *true*

$FINISH(i)$

Precondition:

GRANTED = *true*

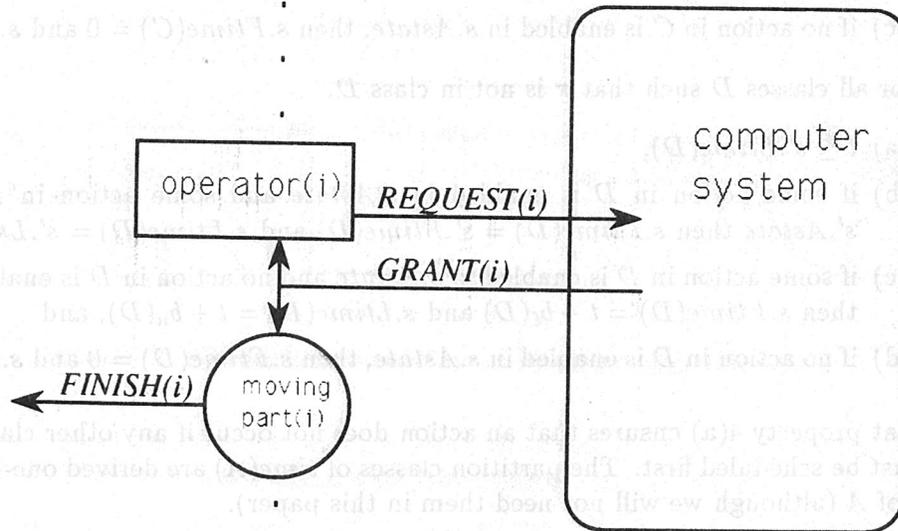


Figure 1: The system architecture.

Effect:

$GRANTED := false$

There is only one class in the partition for  $movingpart(i)$ , a singleton containing the one action  $FINISH(i)$ . The boundmap associates the interval  $[0, m]$  with this class. As described in the Introduction, the timed executions of this timed automaton have the property that, within time  $m$  after a  $GRANT(i)$  occurs, a  $FINISH(i)$  must also occur - that is,  $movingpart(i)$  "stops moving".

Now consider  $operator(i)$ . It is described as an automaton with the maximum amount of freedom we want to allow to the operator. Let  $operator(i)$  be the timed automaton with the appropriate signature, having a state consisting of one component, PUSHED, a Boolean variable, initially  $false$ .

$GRANT(i)$

Effect:

$PUSHED := false$

$REQUEST(i)$

Precondition:

$PUSHED = false$

Effect:

PUSHED := true

Again, there is only one (singleton) class in the partition for  $operator(i)$ . We do not want to insist that the operator push the button within a particular amount of time after a *GRANT*. (It may never do so, in fact.) Thus, we define the boundmap to assign the interval  $[0, \infty]$  to this one class.

The requirement for the computer system is that when it is composed with the given operators and moving part, the resulting system has all its behaviors satisfying the following conditions:

1. *Request well-formedness*: For any  $0 \leq i \leq n - 1$ , *REQUEST*( $i$ ) and *GRANT*( $i$ ) actions alternate, starting with a *REQUEST*( $i$ ).
2. *Moving part well-formedness*: For any  $0 \leq i \leq n - 1$ , *GRANT*( $i$ ) and *FINISH*( $i$ ) actions alternate, starting with *GRANT*( $i$ ).
3. *Mutual exclusion*: There are never two consecutive *GRANT* events without an intervening *FINISH* event.
4. *Eventual granting*: Any *REQUEST*( $i$ ) event has a following *GRANT*( $i$ ) event.

We measure the *performance* of the system by the *worst case response time*, i.e., the longest time between *REQUEST*( $i$ ) and the next subsequent *GRANT*( $i$ ) in any timed behavior.

## 4 A Centralized System

We first consider the case of a “centralized” computer system to solve this exclusion problem. In this case, the architecture is as follows. There are two modules (timed I/O automata), the *manager* and the *clock*. The *clock* has only one action, the output *TICK*, which is always enabled, and has no effect on the clock’s state. It can be described as the particular one-state automaton with the following steps.

*TICK*

Precondition:

true

Effect:

none




Figure 2: The architecture of the centralized control system.

The boundmap associates the interval  $[c_1, c_2]$  with the single class of the partition. This means that successive *TICK* events will occur with intervening times in the given interval.

The *manager* has input actions *TICK* and *REQUEST*(*i*) for all *i*, and output actions *GRANT*(*i*). It is an arbitrary automaton, subject to the restriction that it has only a single class in its partition. (This says that it is really a sequential process – it cannot be running several processes in parallel.) We associate the boundmap  $[0, l]$  with the single class of locally controlled actions. This means that successive locally-controlled steps of the manager are done within the given intervals (if there are any enabled).

The computer system is the composition of the manager and the clock, (with the I/O automaton hiding operator applied to hide the *TICK* actions). See Figure 2.

Note that the timed automaton model forces us to model the step time of the manager process explicitly. Other models (e.g., the one used for clock synchronization in [WL88]) might avoid this level of detail by hypothesizing that the manager's steps are triggered only by input events such as clock ticks or requests. We regard such a model (informally) as a limiting case of our model, as the upper bound on manager step time approaches zero.

## 4.1 Upper Bound

### 4.1.1 The Algorithm

The following simple algorithm for the manager process solves the problem. The manager simply puts requests on a FIFO queue. If there is a pending request, the manager issues a *GRANT* signal to the node whose request is first on the queue, and sets a timer to measure the time until the moving part stops moving. When the timer goes off, the manager repeats.

There is some subtlety in determining the minimum number of clock ticks that guarantee that time *m* has elapsed since the *GRANT*. At first glance, one might be tempted to count  $\lfloor m/c_1 \rfloor + 1$  ticks, but a careful examination shows that this might cause a violation of the

exclusion property, if a *TICK* happens immediately after the *GRANT*, and the next *GRANT* happens immediately after the last *TICK*. Waiting for  $\lfloor m/c_1 \rfloor + 2$  suffices to overcome this difficulty, but the lower bound presented in Subsection 4.2 suggests that this might not be optimal. In order to achieve the best possible timing performance, the algorithm only grants immediately after a clock tick, and the timer is set to  $\lfloor (m+l)/c_1 \rfloor + 1$  clock ticks.

In addition to the *REQUEST* and *TICK* inputs and *GRANT* outputs already specified, the manager has an internal action *ELSE*. This action is enabled exactly when no output action is enabled; this has the effect of ensuring that locally controlled steps of the manager occur at (approximately) regular intervals, as determined by the manager's boundmap.

The manager's state is divided into components:

*TICKED* holding a boolean value, initially *true*;  
*QUEUE* holding a queue of indices  $i \in [0..n-1]$ , initially empty;  
*TIMER* holding an integer, initially 0;

The manager's algorithm is as follows:

*REQUEST*( $i$ ),  $0 \leq i \leq n-1$

Effect:

add  $i$  to *QUEUE*

*TICK*

Effect:

*TIMER* := *TIMER* - 1

*TICKED* := *true*

*GRANT*( $i$ ),  $0 \leq i \leq n-1$

Precondition:

$i$  is first on *QUEUE*

*TIMER*  $\leq 0$

*TICKED* = *true*

Effect:

remove  $i$  from front of *QUEUE*

*TIMER* :=  $\lfloor (m+l)/c_1 \rfloor + 1$

*TICKED* := *false*

*ELSE*

Precondition:

*QUEUE* is empty or *TIMER*  $> 0$  or *TICKED* = *false*

Effect:

*TICKED* := *false*

### 4.1.2 Correctness Proof

Let  $A$  be the composition of the four given kinds of timed automata - operators, moving parts, manager and clock. This subsection is devoted to proving the following theorem.

**Theorem 4.1** *Algorithm  $A$  is a correct centralized resource allocation algorithm.*

We prove correctness using automaton  $time(A)$ , as defined above. In this case, the system state is augmented with the variable  $Ctime$ , plus the variables  $Ftime$  and  $Ltime$ , for the following partition classes:

1.  $REQUEST(i)$  for each  $i$ , which contains the single action  $REQUEST(i)$ ,
2.  $FINISH(i)$  for each  $i$ , which contains the single action  $FINISH(i)$ ,
3.  $TICK$ , which contains the single action  $TICK$ , and
4.  $LOCAL$ , the locally controlled actions, which contains all the actions  $GRANT(i)$ ,  $0 \leq i \leq n - 1$  and the  $ELSE$  action.

Initially, we have  $Ftime(REQUEST(i)) = 0$ ,  $Ltime(REQUEST(i)) = \infty$ ,  $Ftime(FINISH(i)) = 0$  and  $Ltime(FINISH(i)) = \infty$ ,  $Ftime(TICK) = c_1$ ,  $Ltime(TICK) = c_2$ ,  $Ftime(LOCAL) = 0$  and  $Ltime(LOCAL) = l$ .

The proof of mutual exclusion rests on the following invariant for  $time(A)$ .

**Lemma 4.2** *Let  $s$  be a reachable state of  $time(A)$ . Then the following all hold:*

1. *If  $FINISH(i)$  is enabled in  $s$ .Astate, then*
  - (a)  $s.TIMER > 0$ ,
  - (b)  $s.Ftime(TICK) + (s.TIMER - 1)c_1 > s.Ltime(FINISH(i))$ , and
  - (c)  $FINISH(j)$  is not enabled in  $s$ .Astate, for any  $j \neq i$ .
2. *If  $s.TICKED$  then  $s.Ftime(TICK) \geq s.Ltime(LOCAL) + c_1 - l$ .*

Thus, if a part is moving, the manager's  $TIMER$  is positive. Moreover, the  $TIMER$  is large enough so that waiting that number of ticks would cause enough time to elapse so that the part would be guaranteed to have stopped moving. Property 1(c) implies mutual exclusion, while property 2 guarantees a lower bound on the time till the next  $TICK$ , if no  $LOCAL$  step has occurred since the previous  $TICK$ .

The proof of correctness is done in careful detail; since it is quite straightforward, we include it in Appendix A.1.

**Proof:** (of Theorem 4.1) Lemma 4.2 implies mutual exclusion. Moving part well-formedness follows easily from the same lemma and the definition of the moving part. Request well-formedness follows from the definitions of the operators and the manager. The remaining condition, eventual granting, can be argued from the queue-like behavior of the manager and the fact that the clock keeps ticking. (This latter property also follows from the formal proof of the upper bound on response time in the following subsection.) ■

### 4.1.3 Response Time

Now we prove our upper bound on response time for the given algorithm  $A$ .

**Theorem 4.3** *Assume that  $l < c_1$ . The worst case response time for algorithm  $A$  is at most*

$$n[c_2(\lfloor (m+l)/c_1 \rfloor + 1)] + l.$$

The proof of this theorem requires several lemmas.

**Lemma 4.4** *In any reachable state there are at most  $n$  entries in  $QUEUE$ .*

**Proof:** We have already argued that all timed executions of the system are request well-formed, i.e.,  $REQUEST(i)$  and  $GRANT(i)$  alternate for any  $0 \leq i \leq n-1$ , starting with  $REQUEST(i)$ . The preconditions for  $REQUEST(i)$  and the operation of the manager imply that when  $REQUEST(i)$  happens,  $i$  is not in the queue. A simple induction implies that in any reachable state of the system,  $i$  appears only once in  $QUEUE$ . ■

**Lemma 4.5** *In any reachable state  $s$ ,  $s.TIMER \leq \lfloor (m+l)/c_1 \rfloor + 1$ .*

**Proof:** By an easy induction. ■

**Lemma 4.6** *Let  $s$  be any state occurring in a timed execution, in which  $s.TIMER \leq k$ , for  $k \geq 1$ . Then (at least) one of the following two conditions holds.*

1.  $s.TIMER \leq 0$  and  $s.TICKED = true$ , or
2. the time from the given occurrence of  $s$  until a later  $TICK$  event resulting in  $TIMER \leq 0$  is bounded above by  $c_2 \cdot k$ .

**Proof:** Suppose that it is not the case that  $s.TIMER \leq 0$  and  $s.TICKED = true$ . Then a  $GRANT$  cannot occur until a state is reached in which  $TIMER \leq 0$  and  $TICKED = true$ , and this condition requires at least one  $TICK$  to occur after the given occurrence of  $s$ . The bound follows from the upper bound on clock time, the way the  $TICK$  actions manipulate the  $TIMER$ , and the way the variable  $TICKED$  gets set. ■

**Proof:** (of Theorem 4.3) When a request arrives, it is at worst in position  $n$  on the QUEUE, by Lemma 4.4. By Lemmas 4.5 and 4.6, either  $\text{TIMER} \leq 0$  and  $\text{TICKED} = \text{true}$  at the time when the request arrives, or else within time  $c_2(\lfloor(m+l)/c_1\rfloor + 1)$  a *TICK* event (call it  $\pi_1$ ) occurs which sets  $\text{TIMER}$  to 0. In the former case, there must be a *TICK* event occurring prior to the request that sets  $\text{TIMER} \leq 0$ , with no intervening local events; let  $\pi_1$  denote this *TICK* event. In either case, within time  $l$  after  $\pi_1$  (but after the request) the first entry gets its request granted and gets removed from the QUEUE, and  $\text{TIMER}$  is set to

$$\lfloor(m+l)/c_1\rfloor + 1.$$

Since  $l < c_1$ , within time  $c_2$  after  $\pi_1$ , another *TICK* event  $\varphi_1$  occurs, this one decreasing  $\text{TIMER}$  to  $(\lfloor(m+l)/c_1\rfloor)$ .

Immediately after  $\varphi_1$ , either  $\text{TIMER} = 0$ , or  $\lfloor(m+l)/c_1\rfloor \geq 1$ ; in this latter case, by Lemma 4.6, within at most time  $c_2(\lfloor(m+l)/c_1\rfloor)$  after  $\varphi_1$ , a *TICK* event occurs that sets  $\text{TIMER} \leq 0$ . Thus, in either case, from event  $\pi_1$  until another *TICK* event  $\pi_2$  that sets  $\text{TIMER} \leq 0$ , at most

$$c_2(\lfloor(m+l)/c_1\rfloor + 1)$$

time elapses. The next entry in the queue is enabled immediately after  $\pi_2$ . In this manner, we can construct a sequence of *TICK* events,  $\pi_1, \dots, \pi_n$ , such that the time between  $\pi_i$  and  $\pi_{i+1}$ , for each  $i, 1 \leq i < n$ , is at most

$$c_2(\lfloor(m+l)/c_1\rfloor + 1),$$

and for any  $1 \leq i \leq n$ , the  $i$ 'th entry on the original queue (if there is any) is enabled after  $\pi_i$ . Hence, within time

$$n[c_2(\lfloor(m+l)/c_1\rfloor + 1)],$$

the enabling condition is satisfied for the given request. Then within time at most  $l$  afterwards, the request is granted. This completes the proof of the upper bound on response time. ■

Note that this proof requires the assumption that  $l < c_1$ ; in case this assumption is not made, an analysis similar to the one in the proof above yields a slightly higher upper bound of

$$n[c_2(\lfloor(m+l)/c_1\rfloor + 1) + l].$$

Also, note that the limit of the given upper bound, as  $l$  approaches 0, is  $n \cdot c_2(\lfloor m/c_1\rfloor + 1)$ . We think of this as an upper bound for this algorithm when it is run on an interrupt-driven model.

It follows from the lower bound in Section 4.2 that algorithm  $A$  has optimal response time. This seems to imply that the best policy is to issue a *GRANT* right after a *TICK*. This is apparently because a time estimate done immediately after a clock *TICK* is the most accurate.

Although this proof is currently written in terms of executions, it seems that the invariant assertion techniques for time-augmented automata developed above could be extended to handle response time analysis; preliminary results in that direction appear in [LA].

## 4.2 Lower Bound

Now we turn to proving lower bounds. We begin with a fairly simple lower bound result that is quite close to the upper bound proved in the preceding subsection, but does not match exactly. The gap between this lower bound and the upper bound depends on the manager's step time and the roundoffs. Since we consider these to be very small, for practical purposes one might be satisfied with this simpler lower bound. However, it is interesting theoretically to note that in this case, we can obtain a tight bound by a related but somewhat more difficult argument.

**Theorem 4.7** *The worst case response time of any centralized resource allocation algorithm is at least*

$$n \cdot m(c_2/c_1).$$

In order to see why this is so, define a timed execution or timed semi-execution to be *slow* if the times between successive *TICK* events (and the time of the first *TICK* event) are exactly  $c_2$ . We have:

**Lemma 4.8** *Let  $\alpha$  be a slow timed execution of a correct centralized resource allocation algorithm. Then the time between any two consecutive *GRANT* events in  $\alpha$  is strictly greater than*

$$m(c_2/c_1).$$

**Proof:** If this were not so, then we could “retime” the whole timed execution by multiplying the time at which each event occurs by  $c_1/c_2$  (without changing the ordering of events), resulting in a new timed execution in which the time between the two *GRANT* events is at most  $m$ . The time between clock ticks is now  $c_1$ , so the resulting sequence is a timed execution. Then moving the *FINISH* event corresponding to the first *GRANT* event to the point just after the second *GRANT* event (to occur at same time) yields another timed execution, this one violating mutual exclusion. ■

**Proof:** (of Theorem 4.7) We create a slow timed semi-execution in which a *REQUEST*(0) event occurs, and immediately after the corresponding *GRANT*(0) event (and at the same time) a sequence of

$REQUEST(0), \dots, REQUEST(n-1)$

events occur. Now extend this timed semi-execution (keeping it slow) until all these requests are fulfilled. By Lemma 4.8 the time between any two of these *GRANT* events is at least

$$m(c_2/c_1).$$

Let  $GRANT(j)$  be the last *GRANT*. The time from  $REQUEST(j)$  until the corresponding  $GRANT(j)$  is at least

$$n \cdot m(c_2/c_1).$$

Now we present the more delicate arguments needed to prove a lower bound that matches the upper bound given in Section 4.1. Note that the only differences between the lower bound to be proved and the one already proved in Theorem 4.7 are the presence of the  $l$  terms describing bounds on the manager's step time and the careful treatment of roundoff. Still, it is interesting that the bound can be improved in these ways to match the upper bound exactly. ■

**Theorem 4.9** *Assume that  $l \leq c_1$ .<sup>2</sup> Then the worst case response time of any centralized resource allocation algorithm is at least*

$$n[c_2(\lfloor(m+l)/c_1\rfloor + 1)] + l.$$

An I/O automaton is called *active* if in every state there is a locally-controlled action enabled. (Recall, for example, that the manager in the algorithm of the preceding subsection was made active by the inclusion of the *ELSE* action.) Before proceeding with the proof of the theorem, it is useful to prove the following lemma, which claims that there is no loss of generality in assuming that the manager is active. As in the previous subsection, denote by *LOCAL* the class of *all* the actions that are locally controlled by the manager (including  $GRANT(i)$ , for all  $i$ ).

**Lemma 4.10** *Suppose that  $A$  is a centralized resource allocation algorithm with response time  $\leq b$ , for a real number  $b$ . Then there is another such algorithm  $A'$ , with response time  $\leq b$ , in which the manager is active.*

---

<sup>2</sup>Notice that a non-strict inequality is used in this assumption, whereas a corresponding assumption for Theorem 4.3 uses a strict inequality. This reflects the difference in the kinds of reasoning needed for lower and upper bound results.

**Proof:** Given  $A$ , we produce  $A'$  by adding a new internal action  $NULL$  to the manager. The steps associated with this action are exactly those triples of the form  $(s', NULL, s)$ , where  $s' = s$  and no other locally controlled action of the manager is enabled in  $s'$ . Clearly, the manager is active in  $A'$ . We claim that  $A'$  solves the problem and has response time  $\leq b$ . In order to see this, it suffices to show that every timed behavior of  $A'$  is also a timed behavior of  $A$ .

So let

$$\alpha' = s'_0, (\pi'_1, t'_1), s'_1, \dots, s'_{i-1}, (\pi'_i, t'_i), s'_i, \dots,$$

be any timed execution of  $A'$ . Construct  $\alpha$ , a new timed sequence, by removing all  $NULL$  steps from  $\alpha'$ . Assume

$$\alpha = s_0, (\pi_1, t_1), s_1, \dots, s_{i-1}, (\pi_i, t_i), s_i, \dots,$$

and let  $\Pi$  be the mapping from the indices of events in  $\alpha$  to the indices of the corresponding events in  $\alpha'$ , and set  $\Pi(0) = 0$ . Note that, for  $i \geq 1$ , if  $j = \Pi(i)$ , then  $s'_j = s_i$ ,  $t'_j = t_i$ , and  $\pi'_j = \pi_i$ . We claim that  $\alpha$  is a timed execution of  $A$ . Then it follows that every timed behavior of  $A'$  is a timed behavior of  $A$ .

All we have to show is that  $\alpha$  satisfies the boundmap of  $A$ . The only interesting case is the class  $LOCAL$ , and since the lower bound for this class is 0, we have to check only the upper bound,  $l$ .

Fix some  $i$  such that in  $s_i$  some locally controlled action of the manager is enabled, and either  $i = 0$  or no locally controlled action of the manager is enabled in  $s_{i-1}$ , or  $\pi_i$  is a locally controlled action of the manager. We must show that within time  $l$  after  $t_i$  either a locally controlled action of the manager occurs, or there is a state in which no such action is enabled. Let  $j = \Pi(i)$ . It must be that some locally controlled action of the manager is enabled in  $s'_j$ , since some such action is enabled in all states of the manager in  $A'$ . We first show that a locally controlled event  $\pi$  of the manager must occur in  $\alpha'$  within at most  $l$  time after  $t'_j$ . There are two cases:

*Case 1:*  $i = 0$  or  $\pi_i$  is a locally controlled action of the manager in  $A$ .

If  $i = 0$ , then it must be that  $j = 0$ . If  $\pi_i$  is a locally controlled action of the manager in  $A$ , then it must be that  $\pi'_j = \pi_i$ . In either case, as the manager in  $A'$  is active, a locally controlled event  $\pi$  of the manager must occur in  $\alpha'$  within time at most  $l$  after  $t'_j$ , by the fact that  $\alpha'$  is a timed execution of  $A'$  and satisfies the boundmap.

*Case 2:*  $i \geq 1$  and no locally controlled action of the manager is enabled in  $s_{i-1}$ .

Then  $\pi_i \notin LOCAL$ , and hence  $\pi'_j \notin LOCAL$ . Let  $k$  be the largest index of a locally controlled event in  $\alpha'$  that has an index  $\leq j$  (0 if there is no such event). The fact that the class  $LOCAL$  is always enabled in  $\alpha'$  implies that within time  $l$  from  $t'_k$  a locally controlled

event of the manager must occur in  $\alpha'$ . By the way  $k$  was selected this event must happen after  $s'_j$ , so the fact that  $t'_j \geq t'_k$  implies that a locally controlled event  $\pi$  of the manager must occur in  $\alpha'$  within time at most  $l$  after  $t'_j$ .

In both cases, if  $\pi \neq NULL$ , then  $\pi$ , with the same time, appears in  $\alpha$ , which suffices. If  $\pi = NULL$ , then the definition of  $A'$  implies that in the state just prior to  $\pi$  in  $\alpha'$ , no non-null locally controlled action of the manager  $A$  is enabled. Then no locally controlled action of the manager is enabled in the corresponding state in  $\alpha$ , which suffices. ■

Now we return to the task of proving Theorem 4.9. The proof will proceed by iterative construction of a particular slow timed execution. A major step in the construction is forcing a *GRANT* event to happen only in certain situations, as specified and proved in the following technical lemma.

If  $i$  is an index with  $0 \leq i \leq n - 1$ , we say that  $i$  is *unfulfilled* in a timed semi-execution  $\alpha$  if the number of *REQUEST* <sub>$i$</sub>  events in  $\alpha$  is strictly greater than the number of *GRANT* <sub>$i$</sub>  events in  $\alpha$ . We say that a timed execution or timed semi-execution  $\alpha$  is *heavily loaded starting from time  $t$*  if for all times  $t \leq t' < t_{end}(\alpha)$ , all indices are unfulfilled in the prefix of  $\alpha$  consisting of all the events occurring up to and including time  $t'$ . We say that an action is an *ELSE* action if it is a locally controlled action of the manager other than a *GRANT*; *ELSE* events and steps are defined similarly.

**Lemma 4.11** *Let  $A$  be a centralized resource allocation algorithm with an active manager, and let  $\alpha$  be a slow timed semi-execution of  $A$ . Assume that there are unfulfilled indices in  $\alpha$ , and *LOCAL* and *TICK* events occur in  $\alpha$  at time  $t_{end}(\alpha)$ . Then there exists a slow timed semi-execution  $\beta$  extending  $\alpha$ , such that for some  $i$ ,  $0 \leq i \leq n - 1$ ,*

$$sched(\beta) = sched(\alpha\sigma) (GRANT(i), t) (REQUEST(i), t) (FINISH(i), t),$$

where  $t = t_{end}(\alpha\sigma)$ , *LOCAL* and *TICK* events occur in  $\alpha\sigma$  at time  $t$ , and there are no *REQUEST* or *GRANT* events in  $\sigma$ .

Notice that if  $\alpha$  is a heavily loaded starting from time  $t$  then  $\beta$  is also heavily loaded starting from time  $t$ .

**Proof:** Assume by way of contradiction that there does not exist a timed semi-execution with the desired properties. We will extend  $\alpha$  to an infinite timed execution in which no *GRANT* events occur. As there are unfulfilled indices in  $\alpha$  this contradicts the *eventual granting* property.

This is done by constructing, inductively starting from  $j = 0$ , successive slow timed semi-executions,  $\alpha\sigma_j$ , each extending the previous one, such that for every  $j$ :

1. There are no *REQUEST* or *GRANT* events in  $\sigma_j$ .

2. *LOCAL* and *TICK* events occur in  $\sigma_j$  at time  $t_{end}(\alpha\sigma_j)$ .

3. If  $j > 0$  then  $t_{end}(\alpha\sigma_j) \geq t_{end}(\alpha\sigma_{j-1}) + c_2$ .

We start with  $\sigma_0$  being the empty sequence. Clearly, 1. and 3. hold, and the assumptions of the lemma imply that 2. holds. Now, assume we have constructed  $\sigma_j$ , and let  $s_j$  be the system state resulting after  $\alpha\sigma_j$ . There are two cases:

*Case 1:* There is an execution fragment of the manager alone,  $\sigma'$ , starting from state  $s_j$ , which consists of a sequence of zero or more *ELSE* events followed by some *GRANT*( $i$ ) event.

Then let  $\beta$  be any timed semi-execution that extends  $\alpha\sigma_j$  such that

$$sched(\beta) = sched(\alpha\sigma_j \sigma') (REQUEST(i), t_{end}(\alpha\sigma_j)) (FINISH(i), t_{end}(\alpha\sigma_j)),$$

where the events of  $\sigma'$  are all timed to occur exactly at time  $t_{end}(\alpha\sigma_j)$ . Then  $\beta$  has the properties required by the lemma: it ends with *GRANT*( $i$ ), *REQUEST*( $i$ ) and *FINISH*( $i$ ) events, *LOCAL* and *TICK* events occur in  $\beta$  at time  $t_{end}(\alpha\sigma_j) = t_{end}(\beta)$ , and there are no *REQUEST* or *GRANT* events in the prefix of  $\sigma_j\sigma'$  preceding the final *GRANT*( $i$ ) event. This is a contradiction to the assumed nonexistence of such a timed semi-execution.

*Case 2:* There is no such execution fragment.

In this case, we can extend  $\alpha\sigma_j$  by allowing *ELSE* events to occur, at arbitrary allowable times, ending with an *ELSE* event and a *TICK* event, (occurring in that order) at time  $t_{end}(\alpha\sigma_j) + c_2$ . This is possible since the algorithm is active. Let  $\alpha\sigma_{j+1}$  be an execution extending  $\alpha\sigma_j$  such that

$$sched(\alpha\sigma_{j+1}) = sched(\alpha\sigma_j \delta) (\pi, t_{end}(\alpha\sigma_j) + c_2) (TICK, t_{end}(\alpha\sigma_j) + c_2),$$

where all events (if any) of  $\delta$  are *ELSE* events, and  $\pi$  is an *ELSE* event.

From the way  $\sigma_{j+1}$  was constructed, it follows that  $\alpha\sigma_{j+1}$  is slow, and that it has the following properties:

1. There are no *REQUEST* or *GRANT* events in  $\sigma_{j+1}$ .
2. *LOCAL* and *TICK* events occur in  $\sigma_{j+1}$  at time  $t_{end}(\alpha\sigma_{j+1})$ .
3.  $t_{end}(\alpha\sigma_{j+1}) \geq t_{end}(\alpha\sigma_j) + c_2$ .

This completes the construction of the timed semi-executions  $\alpha\sigma_j, 0 \leq j < \infty$ .

Now Lemma 2.2 implies that there exists an infinite timed execution  $\alpha\sigma$  extending all the  $\alpha\sigma_j$ . Since there are no *GRANT* events in  $\sigma$  and there are unfulfilled indices in  $\alpha$ , this contradicts the *eventual granting* property. ■

Now we are ready to present the main proof.

**Proof:** (of Theorem 4.9) Assume that we have a particular centralized resource allocation algorithm. By Lemma 4.10, we may assume without loss of generality that the manager is active. We explicitly construct a (slow) timed execution in which the response time for a particular grant is at least

$$n(\lfloor (m+l)/c_1 \rfloor + 1)c_2 + l.$$

We first construct an initial section,  $\beta_0$ . We begin by allowing some *LOCAL* events to occur (at arbitrary allowable times), ending with both a *LOCAL* event and a *TICK* event occurring at exactly time  $c_2$ , in that order. Notice that by the *grant well-formedness* property these *LOCAL* events must be *ELSE* events. We let

$$REQUEST(0), REQUEST(1), \dots, REQUEST(n-1)$$

events happen immediately after these *ELSE* and *TICK* events, also at time  $c_2$ . Formally, let  $\beta_0$  be a timed semi-execution that extends another timed semi-execution  $\delta$  containing only *ELSE* events, such that

$$sched(\beta_0) = sched(\delta) (\pi, c_2) (TICK, c_2) (REQUEST(0), c_2) \dots (REQUEST(n-1), c_2)$$

where  $\pi$  is an *ELSE* event. Note that  $0, \dots, n-1$  are unfulfilled indices in  $\beta_0$ , and that *LOCAL* and *TICK* events occur in  $\beta_0$  at time  $c_2 = t_{end}(\beta_0)$ ; furthermore, note that  $\beta_0$  is heavily loaded starting from time  $t_0 = t_{end}(\beta_0) = c_2$ .

Starting from  $\beta_0$ , we construct successive proper extensions  $\beta_1, \dots, \beta_k, \dots$ , such that for each  $k \geq 1$ ,  $\beta_k$  is a slow timed semi-execution of the form  $\beta_{k-1}\gamma_k$  that ends at time  $t_k = t_{end}(\beta_k)$ , that is heavily loaded starting from time  $t_0$ , and that has the following properties:

1.  $\beta_k$  ends with *GRANT*( $j_k$ ), *REQUEST*( $j_k$ ) and *FINISH*( $j_k$ ) events, occurring in that order at time  $t_k$ .
2. There are no other *REQUEST* or *GRANT* events in  $\gamma_k$ .
3. A *LOCAL* event (other than the *GRANT*( $j_k$ )) and a *TICK* event occur in  $\beta_k$  at time  $t_k$ .

The construction is done inductively; the base case is the construction of  $\beta_1$ . Since  $\beta_0$  has a *LOCAL* and a *TICK* event at time  $t_{end}(\beta_0)$ , and there are unfulfilled indices in  $\beta_0$ , we can apply Lemma 4.11 to get an execution  $\beta_1$  with the properties above.

For the inductive step, assume we have constructed a slow timed semi-execution  $\beta_{k-1}$ , for  $k > 1$ , with the above properties; we show how to construct  $\beta_k$ . Since  $\beta_{k-1}$  is heavily loaded starting at time  $t_0$ , and *LOCAL* and *TICK* events occur in  $\beta_{k-1}$  at time  $t_{k-1}$ , we can apply Lemma 4.11 to  $\beta_{k-1}$ , and get a slow timed semi-execution  $\beta_k$  that extends  $\beta_{k-1}$  such that

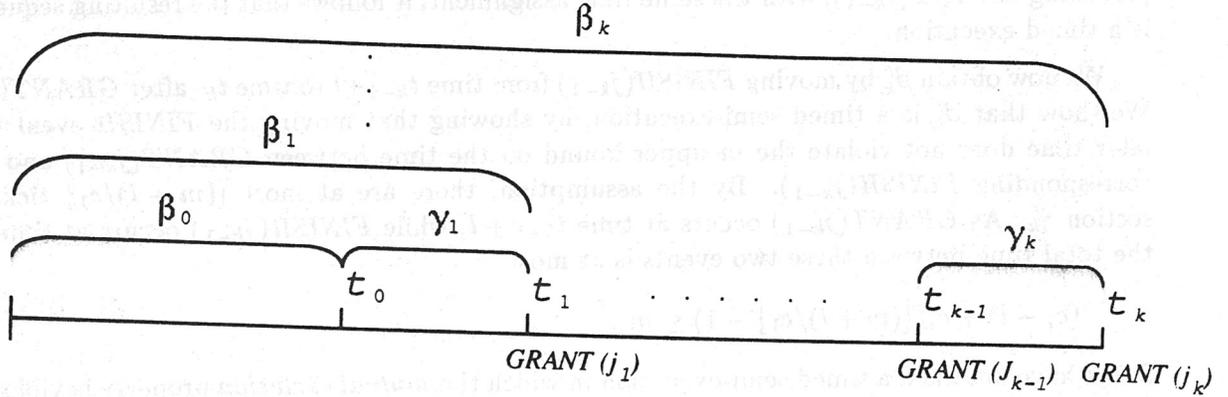


Figure 3: The timed execution  $\beta_k$ .

$$\text{sched}(\beta_k) = \text{sched}(\beta_{k-1}\sigma_k) (\text{GRANT}(j_k), t_k) (\text{REQUEST}(j_k), t_k) (\text{FINISH}(j_k), t_k),$$

where  $t_k = t_{\text{end}}(\beta_{k-1}\sigma_k)$ , *LOCAL* and *TICK* events occur in  $\beta_{k-1}\sigma_k$  at time  $t_k$ , and there are no *REQUEST* or *GRANT* events in  $\sigma_k$ . Let  $\gamma_k$  be such that

$$\beta_k = \beta_{k-1}\gamma_k.$$

Clearly,  $\beta_k$  has the required properties.

The timed execution  $\beta_k$  is depicted in Figure 3.

**Claim 4.12** For any  $k > 1$ , there are at least

$$\lfloor (m+l)/c_1 \rfloor + 1$$

ticks in segment  $\gamma_k$  of  $\beta_k$ .

**Proof:** Suppose this is not the case, for some fixed  $k$ . Then we modify  $\beta_k$  to get a new timed semi-execution  $\beta'_k$ , in which the *mutual exclusion* property is violated.

First, we do some retiming without changing the order of any of the events. Segment  $\gamma_k$  of  $\beta_k$  is “shrunk” in  $\beta'_k$  so that all ticks contained within segment  $\gamma_k$  take time exactly  $c_1$  (rather

than  $c_2$  as in  $\beta_k$ ). Moreover, the  $GRANT(j_{k-1})$ ,  $REQUEST(j_{k-1})$  and the  $FINISH(j_{k-1})$  events occurring at time  $t_{k-1}$  are timed to occur at time  $t_{k-1} + l$ ; some  $ELSE$  steps after  $FINISH(j_{k-1})$  and before the next  $TICK$  may need also to have their times increased slightly to maintain monotonicity. By the fact that  $l \leq c_1$ , and the fact that there is a  $LOCAL$  event preceding  $GRANT(j_{k-1})$ , with the same time assignment, it follows that the resulting sequence is a timed execution.

We now obtain  $\beta'_k$  by moving  $FINISH(j_{k-1})$  from time  $t_{k-1} + l$  to time  $t_k$ , after  $GRANT(j_k)$ . We show that  $\beta'_k$  is a timed semi-execution, by showing that moving the  $FINISH$  event to a later time does not violate the  $m$  upper bound on the time between  $GRANT(j_{k-1})$  and the corresponding  $FINISH(j_{k-1})$ . By the assumption, there are at most  $\lfloor (m + l)/c_1 \rfloor$  ticks in section  $\gamma_k$ . As  $GRANT(j_{k-1})$  occurs at time  $t_{k-1} + l$ , while  $FINISH(j_{k-1})$  occurs at time  $t_k$ , the total time between these two events is at most

$$(c_1 - l) + c_1(\lfloor (m + l)/c_1 \rfloor - 1) \leq m .$$

So we have obtained a timed semi-execution in which the *mutual exclusion* property is violated. By Lemma 2.3,  $\beta'_k$  can be extended to a timed execution; this contradicts the correctness of the algorithm, thus proving the Claim.  $\blacksquare$

The claim implies that

$$t_{k+1} - t_k \geq c_2(\lfloor (m + l)/c_1 \rfloor + 1) ,$$

for any  $k \geq 1$ , because  $\beta_{k+1}$  is slow.

We continue the proof of Theorem 4.9. Since for every  $k \geq 1$ ,  $\beta_k$  is heavily loaded starting from time  $t_0$  and the algorithm satisfies the *eventual granting* property, there exists  $k'$  such that for every  $i$ ,  $0 \leq i \leq n - 1$  at least one  $GRANT(i)$  event appears in  $\beta_{k'}$  at or after time  $t_1$ . By the same reasoning, there exists  $k'' > k'$  such that for every  $i$ ,  $0 \leq i \leq n - 1$  at least one  $GRANT(i)$  event appears in  $\beta_{k''}$  after time  $t_{k'}$ . It follows that there is some  $i$ ,  $0 \leq i \leq n - 1$  for which there are two consecutive  $GRANT(i)$  events in  $\beta_{k''}$  having at least  $n - 1$  intervening  $GRANT(j)$  events for  $j \neq i$ . Suppose that the first of these  $GRANT(i)$  events occurs at time  $t_{k_1}$ , and the second at time  $t_{k_2}$ ; it must be that  $k_2 - k_1 \geq n$ . Note that the  $REQUEST(i)$  event corresponding to the second of these  $GRANT(i)$  events occurs at time  $t_{k_1}$ . By the remark after Claim 4.12 the total amount of time from time  $t_{k_1}$  in  $\beta_{k_2}$  when  $REQUEST(i)$  occurs, until the corresponding  $GRANT(i)$  occurs, at time  $t_{k_2}$  is at least

$$n[c_2(\lfloor (m + l)/c_1 \rfloor + 1)] .$$

We now construct from  $\beta_{k_2}$  a timed semi-execution  $\delta$  in which the  $GRANT(j_{k_2})$  event occurs at time  $t_{k_2} + l$ , retiming later events as necessary to maintain monotonicity. The timed sequence  $\delta$  is a timed semi-execution since  $l \leq c_2$ , and since there is a  $LOCAL$  event preceding  $GRANT(j_{k_2})$  at time  $t_{k_2}$  in  $\beta_{k_2}$ . It follows that the total amount of time from time  $t_{k_1}$  in  $\delta$ , when  $REQUEST(i)$  occurs, until the corresponding  $GRANT(i)$  occurs at time  $t_{k_2} + l$ , is at least

$$n[c_2(\lfloor(m+l)/c_1\rfloor + 1)] + l.$$

Since  $\delta$  can be extended to a timed execution (By Lemma 2.3) the Theorem follows. ■

We note that Theorem 4.7 seems quite robust in that it can be extended to any reasonable model, including those in which the manager takes steps only in response to inputs. However, the better lower bound in Theorem 4.9 depends more heavily on the features of the timed automaton model. Note that the limiting case of the lower bound in Theorem 4.9 is

$$n[\lfloor m/c_1\rfloor + 1]c_2,$$

which is slightly better than the lower bound given by Theorem 4.7.

## 5 A Distributed System

Now we consider the case where the computer system is distributed. We assume that the events concerning the different moving parts occur at separate manager processes  $p_i, 0 \leq i \leq n-1$ , which communicate over unidirectional channels. More precisely, for each ordered pair  $(i, j), i \neq j$ , we assume that there is a channel automaton  $channel(i, j)$  representing a channel from  $p_i$  to  $p_j$ , having *SEND* events as inputs and *RECEIVE* events as outputs. The channel operates as a FIFO queue; when the queue is nonempty, the channel is always enabled to deliver the first item. All *RECEIVE* actions are in the same partition class, with associated bounds  $[0, d]$ ; this means that the channel will deliver the first item on the queue within time  $d$ . Also, we assume that there is a separate clock,  $clock(i)$ , for each process  $p_i$ . It is similar to the centralized clock described earlier, with output action  $TICK(i)$  that is an input to  $p_i$ , and with associated bounds  $[c_1, c_2]$ . See Figure 4.

If the clocks are perfectly accurate, i.e.,  $c_1 = c_2$ , then since all processes start at the same time, there is a very simple algorithm that assigns to each process a periodic predetermined “time slice” and whose worst case response time is  $n \cdot m$  (plus some terms involving  $c_2$  and  $l$ ). This is optimal.<sup>3</sup> So, for our lower bound we will assume that  $c_1 < c_2$ .

<sup>3</sup>In fact, even if we deviate from the model by allowing accurate clocks with non-synchronized starts, there is an algorithm which selects synchronization points so that its worst case response time is at most  $n \cdot (m + (d/2))$  (plus some terms involving  $c_2$  and  $l$ ). A corresponding lower bound can also be proved. A formal treatment of these results requires several changes to our model, and we prefer not to present it here. The clock synchronization algorithm of [LL84] yields synchronization points that can be used by a distributed allocation algorithm whose response time is at most  $n \cdot m + (n-1)d$ . Since the lower bound of [LL84] implies that this clock synchronization algorithm is optimal, it does not appear that a naive use of clock synchronization produces optimal resource allocation algorithms.

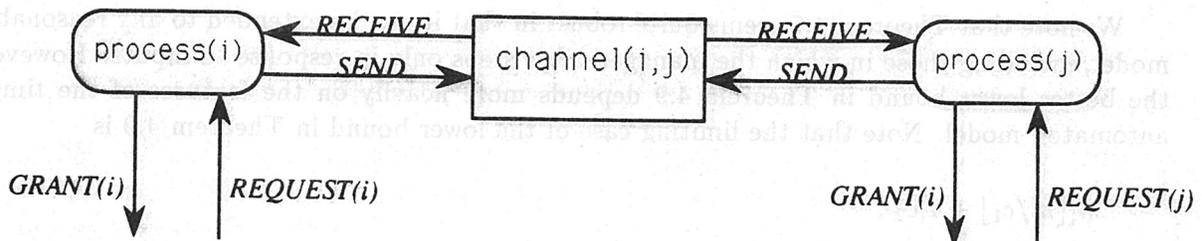


Figure 4: The architecture of the distributed control system.

## 5.1 The Upper Bound

### 5.1.1 The Algorithm

The following algorithm implements a round-robin granting policy: The processes issue grants when they are in possession of a token that circulates on a ring.

Assume processes are numbered  $0, \dots, n-1$  in clockwise order, and interpret  $i+1$  to be  $i+1 \bmod n$ . Each process  $p_i$  has input actions  $REQUEST(i)$ ,  $TICK(i)$  and  $RECEIVE-TOKEN(i)$ , output actions  $GRANT(i)$  and  $SEND-TOKEN(i)$ , and internal action  $ELSE(i)$ . The state of process  $i$  is divided into components:

- REQUESTED holding a Boolean value, initially *false*;
- TIMER holding an integer, initially 0;
- TICKED holding a Boolean value, initially *true*;
- TOKEN holding a value in  $\{not\_here, available, used\}$ , initially *used* for  $p_0$ , *not\\_here* for the other processes.

Process  $p_i$  executes the following algorithm:

```

REQUEST(i)
Effect:
    REQUESTED := true

TICK(i)
Effect:
    TIMER := TIMER - 1
    TICKED := true
  
```

**GRANT**( $i$ )

Precondition:

REQUESTED = *true*

TOKEN = *available*

TICKED = *true*

Effect:

REQUESTED := *false*

TOKEN := *used*

TIMER :=  $\lfloor (m + l)/c_1 \rfloor + 1$

TICKED := *false*

**SEND-TOKEN**( $i$ ) /\* to process  $p_{i+1}$  \*/

Precondition:

TOKEN = *used*

TIMER  $\leq 0$

Effect:

TOKEN := *not\_here*

TICKED := *false*

**ELSE**( $i$ )

Precondition:

neither **GRANT**( $i$ ) nor **SEND-TOKEN**( $i$ ) is enabled

Effect:

TICKED := *false*

**RECEIVE-TOKEN**( $i$ )

Effect:

if REQUESTED then TOKEN := *available* else TOKEN := *used*

### 5.1.2 Correctness Proof

Now let  $B$  be the composition of all the given timed automata: operators, moving parts, processes, channels and clocks. This subsection is devoted to proving the following theorem.

**Theorem 5.1** *Algorithm  $B$  is a correct distributed resource allocation algorithm.*

As in the proof of the centralized algorithm, we construct the I/O automaton  $time(B)$ . This time, the new state components are  $Ctime$ , plus, for each  $i$ ,  $Ftime$  and  $Ltime$  for the following partition classes:

1.  $REQUEST(i)$ , which contains the single action  $REQUEST(i)$ ,
2.  $FINISH(i)$ , which contains the single action  $FINISH(i)$ ,
3.  $TICK(i)$ , which contains the single action  $TICK(i)$ , and
4.  $LOCAL(i)$ , the class of locally controlled actions of process  $i$ , which contains all the actions  $GRANT(i)$ ,  $SEND-TOKEN(i)$  and  $ELSE(i)$ .

Initially, we have  $Ftime(REQUEST(i)) = 0$ ,  $Ltime(REQUEST(i)) = \infty$ ,  $Ftime(FINISH(i)) = 0$  and  $Ltime(FINISH(i)) = \infty$ ,  $Ftime(TICK(i)) = c_1$ ,  $Ltime(TICK(i)) = c_2$ ,  $Ftime(LOCAL(i)) = 0$  and  $Ltime(LOCAL(i)) = l$ .

Let  $\#tokens(i)$  be the length of the queue in  $channel(i, i+1)$ . We first prove a lemma giving an invariant for  $time(B)$ ; this invariant happens not to involve any of the state components that encode time information. The proof appears in Appendix A.2.

**Lemma 5.2** *Let  $s$  be a reachable state of  $time(B)$ . Then the total number of processes at which  $TOKEN \neq not\_here$  plus the sum of  $\#tokens(i)$ , over  $0 \leq i < n$ , is exactly 1.*

We now prove another invariant, this one involving the timing information. The result is similar to Lemma 4.2. The proof is in Appendix A.3.

**Lemma 5.3** *Let  $s$  be a reachable state of  $time(B)$ , and let  $0 \leq i \leq n - 1$ . Then the following all hold:*

1. *If  $FINISH(i)$  is enabled in  $s$ , then*
  - (a)  $s.TIMER(i) > 0$ ,
  - (b)  $s.Ftime(TICK(i)) + (s.TIMER(i) - 1)c_1 > s.Ltime(FINISH(i))$ , and
  - (c)  $s.TOKEN(i) = used$ .
2. *If  $s.TICKED(i) = true$  then  $s.Ftime(TICK(i)) \geq s.Ltime(LOCAL(i)) + c_1 - l$ .*

The following corollary implies that mutual exclusion is maintained by the algorithm.

**Corollary 5.4** *In any reachable state  $s$  of  $B$ , if  $FINISH(i)$  is enabled, for some  $i$ , then  $FINISH(j)$  is not enabled for all  $j \neq i$ .*

**Proof:** Assume to the contrary that  $FINISH(j)$  is enabled in  $s$ , for  $j \neq i$ . Since  $FINISH(i)$  and  $FINISH(j)$  are both enabled in  $s$ , invariant 1c (proved in Lemma 5.3) implies that

$$s.TOKEN(i) = s.TOKEN(j) = used .$$

But this implies that the number of processes for which  $\text{TOKEN} \neq \text{not\_here}$  is at least two, contradicting Lemma 5.2. Therefore, this case cannot occur. ■

**Proof:** (of Theorem 5.1) Corollary 5.4 implies mutual exclusion. Moving part well-formedness follows from the same corollary and the definition of the moving part. Request well-formedness follows from the definitions of the operators and the processes. Eventual granting can be argued from the round-robin behavior of the processes; it also follows from the upper bound on response time proved formally in the following subsection. ■

## 5.2 Response Time

Now we prove the upper bound on response time for the given distributed algorithm  $B$ .

**Theorem 5.5** *The worst case response time for algorithm  $B$  is at most*

$$n[c_2(\lfloor(m+l)/c_1\rfloor + 1) + d + c_2 + 2l].$$

We use the following lemmas.

**Lemma 5.6** *In any reachable state  $s$ , and for any  $i$ ,*

$$s.TIMER(i) \leq \lfloor(m+l)/c_1\rfloor + 1.$$

**Proof:** By an easy induction. ■

**Lemma 5.7** *Let  $s$  be any state occurring in a timed execution, in which  $s.TIMER(i) \leq k$ , for  $k \geq 1$ . Then (at least) one of the following two conditions holds.*

1.  $s.TIMER(i) \leq 0$  and  $s.TICKED(i) = \text{true}$ , or
2. the time from the given occurrence of  $s$  until a later  $TICK(i)$  event resulting in  $TIMER(i) \leq 0$  is bounded above by  $c_2 \cdot k$ .

**Proof:** As for Lemma 4.6. ■

Say that process  $p_i$  is *operative* in state  $s$  if  $s.TOKEN(i) = \text{used}$ . By Lemma 5.2 at any time there is at most one operative process.

**Lemma 5.8** *If process  $p_i$  is operative, then the time until process  $p_{i+1}$  becomes operative is at most*

$$c_2 (\lfloor (m+l)/c_1 \rfloor + 1) + d + c_2 + 2l .$$

**Proof:** By Lemmas 5.6 and 5.7, either  $\text{TIMER}(i) \leq 0$  and  $\text{TICKED}(i) = \text{true}$ , or else within time

$$c_2 (\lfloor (m+l)/c_1 \rfloor + 1) ,$$

a  $\text{TICK}(i)$  event occurs setting  $\text{TIMER}(i) \leq 0$ ; in either case,  $\text{SEND-TOKEN}(i)$  will be enabled within time

$$c_2 (\lfloor (m+l)/c_1 \rfloor + 1) .$$

Within time  $l$  after that,  $\text{SEND-TOKEN}(i)$  will occur and  $\text{RECEIVE-TOKEN}(i+1)$  will be enabled (since it is the only message in the channel), and within an additional time  $d$ , it will be executed. If there is a pending request at process  $p_{i+1}$  when this  $\text{RECEIVE-TOKEN}(i+1)$  occurs, i.e., if  $\text{REQUESTED}(i+1) = \text{true}$  at this point, then this  $\text{RECEIVE-TOKEN}(i+1)$  will set  $\text{TOKEN}(i+1) = \text{available}$ . Then within time  $c_2$ ,  $\text{GRANT}(i+1)$  will be enabled and within time  $l$  it will be executed, causing process  $p_{i+1}$  to become operative. On the other hand, if there is no pending request, i.e.,  $\text{REQUESTED}(i+1) = \text{false}$ , then the  $\text{RECEIVE-TOKEN}(i+1)$  will set  $\text{TOKEN}(i+1) = \text{used}$  and thereby cause process  $p_{i+1}$  to become operative. ■

Define the *distance* from process  $p_i$  to process  $p_j$  to be the distance between them along the ring (in the clockwise direction); if  $i = j$  we define the distance to be  $n$ .

**Proof:** (of Theorem 5.5) Consider the point in the timed execution at which a request arrives, say at process  $p_j$ . We consider cases (one of which must hold, by Lemma 5.2).

1. There is some operative process,  $p_i$ , when the request arrives (where it is possible that  $i = j$ ). Then the distance from  $p_i$  to  $p_j$  is at most  $n$ . Applying Lemma 5.8 repeatedly (at most  $n$  times) yields the claimed bound.
2. The value of  $\text{TOKEN}(i) = \text{available}$  for some  $i$ . If  $i = j$ , then the request will be granted within time  $c_2 + l$ . If  $i \neq j$ , then within time  $c_2 + l$ , process  $p_i$  becomes operative. Applying Lemma 5.8 repeatedly (at most  $n - 1$  times) yields the claimed bound.
3. There is a message in one of the channels, say  $\text{channel}(i-1, i)$ . If  $i = j$ , then the request will be granted within time  $d + c_2 + l$ . If  $i \neq j$ , then within time  $d + c_2 + l$ , process  $p_i$  becomes operative. Applying Lemma 5.8 repeatedly (at most  $n - 1$  times) yields the claimed bound.

Again, we note that the limiting case of the upper bound as  $l$  approaches 0, is

$$n [c_2 (\lfloor m/c_1 \rfloor + 1) + d + c_2] .$$

### 5.3 Lower Bound

Now we prove our lower bound on worst case response time for arbitrary distributed resource allocation algorithms. This proof is similar to that of the simple lower bound for centralized algorithms (Theorem 4.7) rather than the more complicated tight bound (Theorem 4.9) in that we do not concern ourselves with process step time or with roundoffs. As a result, this proof seems sufficiently robust to extend to other reasonable models for timing-based computation.

Note that the gap between our upper and lower bounds for the distributed case does not *only* involve process step times and roundoffs, but also involves additive terms of  $d$  and of  $n \cdot c_2$ .

In order to prove this lower bound we must make the assumption that the moving time is much larger than the message delivery time, more precisely, that  $(n - 1) \cdot d \leq m(c_2/c_1)$ .

**Theorem 5.9** *Assume that  $c_1 < c_2$  and that  $(n - 1) \cdot d \leq m \cdot (c_2/c_1)$ . Then the worst case response time of any distributed resource allocation algorithm is at least*

$$n \cdot c_2(m/c_1) + (n - 1) \cdot d .$$

The lower bound is proved under the assumption that every message is delivered within time  $d$ . This is a stronger assumption than the one used for the upper bound; there, we only insist that this upper bound hold for the *first* message on any link. Since the present assumption is stronger, it only serves to strengthen the lower bound.

In the proof we first show that the round-robin granting policy used by the algorithm of Section 5.1 is optimal in the following sense: for any “efficient” algorithm, in any execution in which requests arrive continuously, the order in which requests are first granted must be repeated in a round-robin fashion.

Once such an order has been established, we extend the execution while fixing a particular pattern of message delays. After doing this for a sufficiently long time, we retime parts of the execution by carefully “shifting” certain events, while appropriately retiming other events, to get the desired time bound.

Recall the definition of a *heavily loaded* timed execution or timed semi-execution from Section 4.2. In a manner similar to the centralized case, we define a timed execution or timed semi-execution to be *slow* if, for each  $i$ , the times between successive  $TICK(i)$  events (and the time of the first  $TICK(i)$  event) are exactly  $c_2$ . The following lemma is the distributed version of Lemma 4.8.

**Lemma 5.10** *Let  $\alpha$  be a slow timed execution of a correct distributed resource allocation algorithm. Then the time between any two consecutive GRANT events in  $\alpha$  is strictly greater than*

$$c_2(m/c_1) .$$

The next lemma shows that if an execution is heavily loaded, the best policy (for a “efficient” algorithm) is to grant the resource in a round robin manner, because changing the granting order will cause the response time to exceed a bound higher than the one we are attempting to prove as a lower bound.

**Lemma 5.11** *Let  $B$  be a distributed resource allocation algorithm with response time at most  $(n + 1) \cdot c_2(m/c_1)$ . Let  $\alpha$  be a slow timed execution of  $B$  that is heavily loaded starting from time  $t$ . Then there exists some permutation,  $\rho$ , of  $\{0, \dots, n - 1\}$  such that the subsequence of all GRANT events that occur in  $\alpha$  after time  $t$  is of the form*

$$\text{GRANT}(\rho_0), \dots, \text{GRANT}(\rho_{n-1}), \text{GRANT}(\rho_0), \dots, \text{GRANT}(\rho_{n-1}), \dots$$

**Proof:** Suppose by way of contradiction that there is no such permutation  $\rho$ . Then there is some index,  $i$ , for which two GRANT( $i$ ) events  $\pi_1$  and  $\pi_2$  occur (at times  $t_1$  and  $t_2$  respectively) after time  $t$ , where there are at least  $n$  GRANT( $j$ ) events,  $j \neq i$ , intervening between  $\pi_1$  and  $\pi_2$ .

By Lemma 5.10, the time between any two consecutive GRANT events from among this set of  $n + 1$  GRANT events is strictly greater than  $c_2(m/c_1)$ . Therefore, the time between  $\pi_1$  and  $\pi_2$  is strictly greater than

$$(n + 1) \cdot c_2(m/c_1).$$

Since  $\alpha$  is heavily loaded, a REQUEST( $i$ ) event must follow  $\pi_1$  and occur at time  $t_1$ . Since that REQUEST( $i$ ) is fulfilled by  $\pi_2$  at time  $t_2$ , the response time for that REQUEST( $i$ ) is strictly greater than  $(n + 1) \cdot c_2(m/c_1)$ , which contradicts the assumed bound on the response time of the algorithm. ■

**Proof:** (of Theorem 5.9) Assume by way of contradiction that there is some algorithm that always responds within time

$$n \cdot c_2(m/c_1) + (n - 1)d .$$

By assumption

$$(n - 1)d \leq m(c_2/c_1) ,$$

which implies that

$$n \cdot c_2(m/c_1) + (n - 1)d \leq (n + 1) \cdot c_2(m/c_1) .$$

Thus, the response time for the algorithm is at most

$$(n + 1) \cdot c_2(m/c_1) .$$

We will construct a slow timed execution of the algorithm that either exceeds the claimed bound on response time or violates the *mutual exclusion* property. We begin by considering a slow timed execution  $\alpha'$  that is heavily loaded starting from some time  $t$ , and letting  $\alpha$  be the shortest prefix of this timed execution that ends just after exactly  $n$  *GRANT* events have occurred after time  $t$ . Lemma 5.11 implies that there is some permutation  $\rho$ , such that all *GRANT* events that appear in  $\alpha'$  after time  $t$  occur in the order  $\rho_0, \dots, \rho_{n-1}, \rho_0, \dots$ . In fact, Lemma 5.11 implies that *GRANT* events that occur after time  $t$  in any timed semi-execution that extends  $\alpha$  and is heavily loaded starting from time  $t$ , appear in the order  $\rho_0, \dots, \rho_{n-1}$ . We sometimes abuse notation and write  $p_{\rho_i} < p_{\rho_j}$  when  $i < j$ , that is  $p_{\rho_i}$  precedes  $p_{\rho_j}$  in the order established by  $\rho$ .

We now consider the “ring” of processes formed by the round-robin order defined above. We extend the execution in such a way that messages are delivered with maximum delay when sent from lower numbered processes to higher numbered processes (in the order established by  $\rho$ ), while messages going the other way are delivered immediately. Intuitively, this enables us to “postpone” notification of the granting as long as possible.

More formally, we extend  $\alpha$  to get a slow timed execution  $\alpha\beta'$  which is heavily loaded starting from time  $t$  and such that the message delivery times for messages sent in  $\beta'$  are as follows:

- If  $i < j$ , then a message from  $p_{\rho_i}$  to  $p_{\rho_j}$  takes exactly time  $d$ .
- If  $i > j$ , then a message from  $p_{\rho_i}$  to  $p_{\rho_j}$  takes exactly time 0.

Let  $\alpha\beta$  be a “sufficiently long” prefix of  $\alpha\beta'$ , specifically, one for which

$$\frac{c_1}{c_2} \leq \frac{t_{end}(\alpha\beta) - t_{end}(\alpha) - d}{t_{end}(\alpha\beta) - t_{end}(\alpha)} .$$

This can be easily done since, by assumption,  $c_1/c_2 < 1$ . Let  $r_1 = t_{end}(\alpha)$  and  $r_2 = t_{end}(\alpha\beta)$ .

Let  $\gamma$  be such that  $\alpha\beta\gamma = \alpha\beta'$ . We know that  $\gamma$  contains a subsequence of  $n + 1$  consecutive *GRANT* events, in order

$$GRANT(\rho_0), GRANT(\rho_1), \dots, GRANT(\rho_{n-1}), GRANT(\rho_0) .$$

Now divide  $\gamma$  into  $n + 2$  segments,  $\gamma_0, \dots, \gamma_{n+1}$ , where

1.  $\gamma_0$  ends with the first of these  $GRANT(\rho_0)$  events,
2. for each  $i, 1 \leq i \leq n - 1$ ,  $\gamma_i$  starts just after  $GRANT(\rho_{i-1})$  and ends with  $GRANT(\rho_i)$ ,

3.  $\gamma_n$  starts just after  $GRANT(\rho_{n-1})$  and ends with the second  $GRANT(\rho_0)$ , and
4.  $\gamma_{n+1}$  includes the rest of  $\gamma$ .

For each  $i, 0 \leq i \leq n+1$ , let  $t_i = t_{end}(\alpha\beta\gamma_0 \dots \gamma_i)$ . For any  $1 \leq i \leq n$ , define the *length* of any segment  $\gamma_i$ , to be  $l_i = t_i - t_{i-1}$ . Intuitively,  $l_i$  is the amount of time that passes during  $\gamma_i$ .

Figure 5 depicts the timed execution  $\alpha\beta\gamma$ . Each horizontal line represents events happening at one process, the arrows show delay times between pairs of processes (after time  $r_0$ ), while dashed vertical lines mark time points that are used in the proof.

We now prove a key lemma that provides a lower bound for the length of each segment  $\gamma_1, \dots, \gamma_{n-1}$ .

**Lemma 5.12** *For any  $i, 1 \leq i \leq n-1$ ,*

$$l_i > c_2(m/c_1) + d.$$

**Proof:** Assume by way of contradiction that

$$l_i \leq c_2(m/c_1) + d$$

for some particular  $i, 1 \leq i \leq n-1$ .

From  $\alpha\beta\gamma$  we construct a new timed execution,  $\alpha\delta$ , in which the *mutual exclusion* property is violated. We first construct an intermediate timed execution  $\alpha\delta'$  in which we “shift” back in time the events occurring at processes  $p_{\rho_i}, \dots, p_{\rho_{n-1}}$ , in the following way:

1. Each event occurring at any of the processes  $p_{\rho_0}, \dots, p_{\rho_{i-1}}$  that occurs in  $\beta\gamma$  at time  $u$ , also occurs in  $\delta'$  at time  $u$ .
2. Each event occurring at any of the processes  $p_{\rho_i}, \dots, p_{\rho_{n-1}}$  that occurs in  $\beta\gamma$  at time  $u$ , occurs in  $\delta'$  at time  $u'$  where:
  - (a) If  $u > r_2$  then  $u' = u - d$ .
  - (b) If  $r_1 \leq u \leq r_2$  then

$$u' = r_1 + \frac{r_2 - r_1 - d}{r_2 - r_1} \cdot (u - r_1).$$

$$\text{I.e., } \frac{u' - r_1}{u - r_1} = \frac{r_2 - r_1 - d}{r_2 - r_1}.$$

That is, the events occurring at processes  $\geq p_{\rho_i}$  at times  $> r_2$  are moved  $d$  earlier; notice that events occurring in  $\alpha$  (at times  $\leq r_1$ ) are not moved. All the intermediate events are shifted back proportionally.

The resulting sequences of timed events must be merged into a single sequence consistently with the order of the times; events occurring at different processes at the same time can be merged in arbitrary order, except that a *SEND* event that corresponds to a *RECEIVE* event in  $\alpha\beta\gamma$  must precede it in  $\alpha\delta'$ .

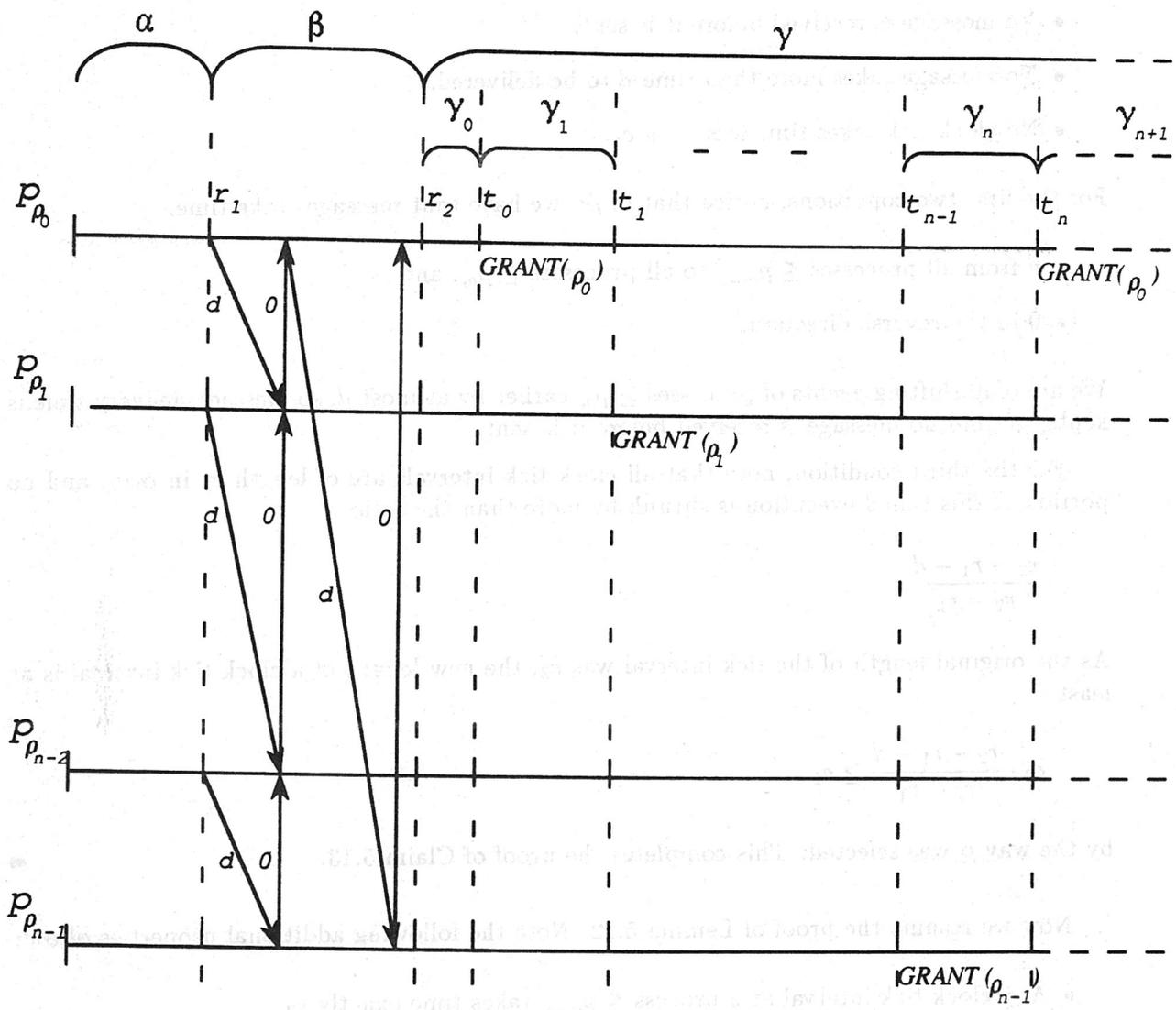


Figure 5: The timed execution  $\alpha\beta\gamma$ .

**Claim 5.13**  $\alpha\delta'$  is a timed execution of the system.

**Proof:** The key things that need to be shown are:

- No message is received before it is sent.
- No message takes more than time  $d$  to be delivered.
- No clock tick takes time less than  $c_1$ .

For the first two conditions, notice that in  $\beta\gamma$  we have that messages take time:

- $d$  from all processes  $\leq p_{\rho_{i-1}}$  to all processes  $\geq p_{\rho_i}$ , and
- 0 in the reverse direction.

We are only shifting events of processes  $\geq p_{\rho_i}$  earlier by at most  $d$ , so message delivery time is kept  $\leq d$ , and no message is received before it is sent.

For the third condition, note that all clock tick intervals are of length  $c_2$  in  $\alpha\beta\gamma$ , and no portion of this timed execution is shrunk by more than the ratio

$$\frac{r_2 - r_1 - d}{r_2 - r_1}.$$

As the original length of the tick interval was  $c_2$ , the new length of a clock tick interval is at least

$$c_2 \cdot \frac{r_2 - r_1 - d}{r_2 - r_1} \geq c_1,$$

by the way  $\beta$  was selected. This completes the proof of Claim 5.13. ■

Now we resume the proof of Lemma 5.12. Note the following additional properties of  $\alpha\delta'$ :

- Any clock tick interval at a process  $\leq p_{\rho_{i-1}}$  takes time exactly  $c_2$ .
- Any clock tick interval at a process  $\geq p_{\rho_i}$  that begins at a time  $\geq r_2 - d$  takes time exactly  $c_2$ .
- Any clock tick interval at a process  $\geq p_{\rho_i}$  that begins at a time  $\leq r_2 - d$  and ends at a time  $u > r_2$  takes time at least  $u - r_2 + (c_2 - (u - r_2))(c_1/c_2)$ .
- The length of the new segment corresponding to  $\gamma_i$  is at most  $c_2(m/c_1)$ .

Now to get  $\alpha\delta$  from  $\alpha\delta'$ , we “shrink” the portion of  $\alpha\delta'$  after time  $r_2$  by the ratio  $(c_1/c_2)$  and move the  $FINISH(\rho_{i-1})$  event (of segment  $\gamma_i$ ) after the  $GRANT(\rho_i)$  event (at the end of segment  $\gamma_i$ ), thus creating a violation of the *mutual exclusion* property. More precisely, if an event happens at time  $u'$  in  $\alpha\delta'$ , then the corresponding event happens at time  $u$  in  $\alpha\delta$ , where:

1. If  $u < r_2$ , then  $u' = u$ .
2. If  $u \geq r_2$ , then  $u' = r_2 + (c_1/c_2)(u - r_2)$ .

**Claim 5.14**  $\alpha\delta$  is a timed execution of the system.

**Proof:** The key things that need to be shown are:

- No clock tick interval is smaller than  $c_1$ .
- The  $FINISH(\rho_{i-1})$  event occurs within time  $m$  after the corresponding  $GRANT(\rho_{i-1})$  event.

For the first condition, if a tick interval happens at process  $p_j \leq p_{\rho_{i-1}}$  or a tick interval starts no sooner than time  $r_2 - d$  in  $\alpha\delta'$ , then this clearly holds, since the properties of  $\alpha\delta'$  stated above implies that those intervals are of length  $c_2$ .

The only case left is that of a tick interval that occurs at a process  $\geq p_{\rho_i}$  and starts before  $r_2 - d$  in  $\alpha\delta'$ . Let  $u$  be the time at which the interval ends in  $\alpha\delta'$ . If  $u \leq r_2$ , then the interval is not shrunk at all, so we can assume that  $u > r_2$ . Then by the properties of  $\alpha\delta'$  stated above, the length of this interval in  $\alpha\delta'$  is at least  $u - r_2 + (c_2 - (u - r_2))(c_1/c_2)$ . But in going from  $\alpha\delta'$  to  $\alpha\delta$ , only the portion of the interval after time  $r_2$  gets shrunk; therefore, the length of the new interval is at least

$$(u - r_2)(c_1/c_2) + (c_2 - (u - r_2))(c_1/c_2) = c_1,$$

as needed for the first condition.

For the second condition, the time between the  $GRANT(\rho_{i-1})$  and the  $GRANT(\rho_i)$  in  $\alpha\delta$ , i.e., the length of the segment corresponding to  $\gamma_i$  in  $\alpha\delta$ , is at most  $m$ ; hence moving  $FINISH(\rho_{i-1})$  after  $GRANT(\rho_i)$  does not violate the  $m$  upper bound.

This completes the proof of Claim 5.14. ■

To complete the proof of Lemma 5.12, we need only observe that  $\alpha\delta$  is a timed execution of the system in which the *mutual exclusion* property is violated, a contradiction. ■

To complete the proof of Theorem 5.9, consider the execution  $\alpha\beta\gamma$  and consider the  $REQUEST(\rho_0)$  that occurs just after the first of the designated  $GRANT(\rho_0)$  events in  $\gamma$ . From Lemma 5.10 it follows that

$$\ell_n > c_2(m/c_1).$$

Together with Lemma 5.12 this implies that the total time from that  $REQUEST(\rho_0)$  event until the corresponding  $GRANT(\rho_0)$  event is strictly greater than

$$(n-1)(c_2(m/c_1) + d) + c_2(m/c_1) = n \cdot c_2(m/c_1) + (n-1)d,$$

as claimed. ■

## 6 Discussion and Open Problems

In this paper, we have defined a timing-based variant of the mutual exclusion problem, and have considered both centralized and distributed solutions to this problem. We have proved upper bounds for both cases, based on simple algorithms; these bounds are fairly complicated functions of clock time, manager or process step time, moving time for the moving parts, and (in the distributed case) message delivery time.

We also have proved corresponding lower bounds for both cases. In the centralized case, the lower bound exactly matches the upper bound, even when the manager step time and the roundoffs are considered. In the more complicated distributed setting, the lower bound is very close to the upper bound, but does not match it exactly.

The bounds are all proved using the *timed automaton* model for timing-based concurrent systems. It is interesting to ask how dependent the results are on this choice of model. The timed automaton model differs from some others in modeling process steps explicitly (rather than assuming the algorithms are interrupt-driven); thus, our results involving this process step time would not be expected to extend immediately to such interrupt-driven models (except possibly in the limit, as this step time approaches zero). However, some of our results - most notably, the lower bound for the distributed case - do not involve process step times and thus appear to be quite model-independent. An alternative approach would be to use a general model that describes interrupt-driven computation, but we do not yet know (in general) how to define such model.

There are several open questions directly related to the work presented in this paper. First, there is a gap remaining between the upper and lower bound results for the distributed resource allocation problem. Even neglecting process step time, there is a difference of an additive terms of  $d$ , the upper bound on message delivery time, and  $n \cdot c_2$ , then number of processes times the upper bound on the clock tick time. Preliminary results suggest that under certain assumptions about the relative sizes of the parameters, the upper bound can be reduced by approximately  $d$ . However, we do not yet have a general result about this.

Our lower bound for the distributed resource allocation problem assumes that  $(n-1) \cdot d \leq m \cdot (c_2/c_1)$ . It would be interesting to see if this assumption can be removed.

It would also be interesting to consider the same problem in a model in which there are nontrivial lower bounds on the time for message delivery (and perhaps for process steps). While our upper bound proofs still work in this situation, the same is not true for our lower bound proofs. The strategy of shrinking and shifting timed executions to produce other timed executions becomes much more delicate when lower bounds on these various kinds of events must also be respected.

Our results imply that the ratio  $c_2/c_1$  has a significant impact on the response time of the system. It would also be interesting to consider the case where a process has more than one clock, say an additional clock with bounds  $[c'_1, c'_2]$ . We would like to understand how the results depend on the four parameters  $c_1, c_2, c'_1$  and  $c'_2$ .

Other related problems can also be studied using the models and techniques of this paper. One could define timing-based analogs of other problems besides mutual exclusion that have been studied in the asynchronous setting (for example, other exclusion problems such as the *dining philosophers* problem, distributed consensus problems, or synchronization problems such as the *session problem* of [AFL81]); it should be possible to obtain combinatorial results about them in the style of the results of this paper. In addition to defining variants of asynchronous problems, one can also extract prototypical problems from practical real-time systems research and use them as a basis for combinatorial work.

In another direction, the algorithm proofs presented here suggests general approaches to verification of real-time systems. As mentioned in Section 4.1.3, we believe that there may be a unified method for treating *correctness* and *performance analysis* of timing-based algorithms, and are currently exploring this possibility in [LA].

Work of the sort presented here (and the extensions proposed above) should provide an excellent basis for evaluating the timed automaton model as a general model for reasoning about timing-based systems (and comparing it with alternative models for timing-based computation).

## Acknowledgements

We would like to thank Nancy Leveson for providing us with background information on real-time systems, and for suggestions and encouragement in the early stages of this work. Thanks are also due to Jennifer Welch for discussions about clock synchronization and for reading the paper and providing us with very valuable comments. We would also like to thank Michael Merritt and Mark Tuttle for discussions about modeling time and John Keen and Steve Ponzio for comments on earlier versions of this paper.

## References

- [AFL81] E. Arjomandi, M. J. Fischer and N. Lynch, "Efficiency of synchronous versus asynchronous distributed systems," *Journal of the ACM*, Vol. 30, No. 3 (July 1983), pp. 449-456.
- [BH81] A. Bernstein and P. Harter, Jr. "Proving real-time properties of programs with temporal logic," *Proc. 8th Symp. on Operating System Principles*, Operating Systems Review, Vol. 15, No. 5 (December 1981), pp. 1-11.
- [CR83] J. E. Coolahan and N. Roussopoulos, "Timing requirements for time-driven systems using augmented Petri nets," *IEEE Transactions on Software Engineering*, Vol. SE-9, No. 5 (September 1983), pp. 603-616.
- [D85] B. Dasarathy, "Timing constraints of real-time systems: Constructs for expressing them, methods for validating them," *IEEE Transactions on Software Engineering*, Vol. SE-11, No. 1 (January 1985), pp. 80-86.
- [DHS86] D. Dolev, J. Halpern and H. R. Strong, "On the possibility and impossibility of achieving clock synchronization." *Journal of Computer and Systems Sciences*, Vol. 32, No. 2 (1986) pp. 230-250.
- [HMM85] J. Halpern, N. Megiddo and A. A. Munshi, "Optimal precision in the presence of uncertainty." *Journal of Complexity*, Vol. 1 (1985), pp. 170-196.
- [H81] V. H. Hasse, "Real-time behavior of programs," *IEEE Transactions on Software Engineering*, Vol. SE-7, No. 5 (September 1981), pp. 494-501.
- [HGR87] C. Huizing, R. Gerth, and W. P. deRoever, "Full abstraction of a real-time denotational semantics for an OCCAM-like language," in *Proc. 14th ACM Symp. on Principles of Programming Languages*, 1987, pp. 223-237.
- [JM86] F. Jahanian and A. Mok, "Safety analysis of timing properties in real-time systems," *IEEE Transactions on Software Engineering*, Vol. SE-12, No. 9 (September 1986), pp. 890-904.
- [JM87] F. Jahanian and A. Mok, "A graph-theoretic approach for timing analysis and its implementation," *IEEE Transactions on Computers*, Vol. C-36, No. 8 (August 1987), pp. 961-975.
- [KSRGA88] R. Koymans, R. K. Shyamasundar, W. P. deRoever, R. Gerth, and S. Arunkumar, "Compositional semantics for real-time distributed computing," *Information and Computation*, Vol. 79, No. 3 (December 1988), pp. 210-256.
- [L78] L. Lamport, "Time, clocks and the ordering of events in distributed systems." *Communications of the ACM*, Vol. 21, No. 7 (July 1978), pp. 558-565.

- [LS87] N. Leveson and J. Stolzy, "Safety analysis using Petri Nets," *IEEE Transactions on Software Engineering*, Vol. SE-13, No. 3 (March 1987), pp. 386-397.
- [LL84] J. Lundelius and N. Lynch, "A new fault-tolerant algorithm for clock synchronization," *Information and Computation*, Vol. 77, No. 1 (April 1988), pp. 1-36.
- [L88] N. Lynch, "Modelling real-time systems," in *Foundations of Real-Time Computing Research Initiative*, ONR Kickoff Workshop, November 1988, pp. 1-16.
- [LA] N. Lynch and H. Attiya, "Assertional Proofs for Timing Properties," in progress.
- [LT87] N. Lynch and M. Tuttle, "Hierarchical Correctness Proofs for Distributed Algorithms," in *Proc. 7th ACM symp. on Principles of Distributed Computing*, August 1987, pp. 137-151.  
Expanded version available as Technical Report MIT/LCS/TR-387, Laboratory for Computer Science, MIT, April 1987.
- [MMT88] M. Merritt, F. Modugno and M. Tuttle, "Time constrained automata," manuscript, November 1988.
- [S77] J. Sifakis, "Petri nets for performance evaluation, in Measuring, Modeling and Evaluating Computer Systems," in *Proc. 3rd Symp. IFIP Working Group 7.3*, H. Beilner and E. Gelenbe (eds.), Amsterdam, The Netherlands, North-Holland, 1977, pp. 75-93.
- [SWL88] B. Simons, J. L. Welch and N. Lynch, "An overview of clock synchronization," IBM Technical Report RJ 6505, October 1988.
- [WL88] J. L. Welch and N. Lynch, "An upper and lower bound for clock synchronization," *Information and Control*, Vol. 62, Nos. 2/3 (August/September 1984), pp. 190-204.
- [ZLG89] A. Zwarico, I. Lee and R. Gerber, "A complete axiomatization of real-time processes," Submitted for publication.

## A Proofs of Lemmas

### A.1 Proof of Lemma 4.2

The proof is by induction on the length of a finite execution,  $\alpha$ , that ends in state  $s$ . The base, length 0, is trivial since  $FINISH(i)$  is not enabled in any initial state. So suppose that  $\alpha = \alpha'(s', (\pi, t), s)$  and the result holds for  $\alpha'$  and  $s'$ . We show it holds for  $\alpha$  and  $s$ . We consider cases.

*Case 1:*  $\pi = REQUEST(j)$ , for some  $j$ ,  $0 \leq j \leq n - 1$ , or  $\pi = ELSE$ .

First suppose that  $FINISH(i)$  is enabled in  $s.Astate$ , for some  $i$ ,  $0 \leq i \leq n - 1$  (where  $i$  might or might not be equal to  $j$ ). Then it is also enabled in  $s'.Astate$ . The inductive hypothesis implies that

1. (a)  $s'.TIMER > 0$ ,
- (b)  $s'.Ftime(TICK) + (s'.TIMER - 1)c_1 > s'.Ltime(FINISH(i))$ , and
- (c)  $FINISH(k)$  is not enabled in  $s'.Astate$ , for any  $k \neq i$ .

Since  $s.TIMER = s'.TIMER$ , we have  $s.TIMER > 0$ . Since

$$s.Ftime(TICK) = s'.Ftime(TICK),$$

and

$$s.Ltime(FINISH(i)) = s'.Ltime(FINISH(i)),$$

we have that

$$s.Ftime(TICK) + (s.TIMER - 1)c_1 > s.Ltime(FINISH(i)).$$

Also,  $FINISH(k)$  is not enabled in  $s.Astate$ , for any  $k \neq i$ .

Now suppose that  $s.TICKED = true$ . Then it must be that  $\pi$  is  $REQUEST(j)$  and  $s'.TICKED = true$ . Then

$$s'.Ftime(TICK) \geq s'.Ltime(LOCAL) + c_1 - l.$$

Since

$$s.Ftime(TICK) = s'.Ftime(TICK),$$

and

$$s.Ltime(LOCAL) = s'.Ltime(LOCAL),$$

we have that

$$s.Ftime(TICK) \geq s.Ltime(LOCAL) + c_1 - l.$$

Case 2:  $\pi = FINISH(j)$ , for some  $j$ ,  $0 \leq j \leq n - 1$ .

First suppose that  $FINISH(i)$  is enabled in  $s.Astate$ , for some  $i$ ,  $0 \leq i \leq n - 1$ . It cannot be that  $i = j$  so  $j \neq i$ . But then both  $FINISH(i)$  and  $FINISH(j)$  are enabled in  $s'.Astate$ , which contradicts the inductive hypothesis. Therefore, this case cannot occur.

Second, suppose that  $s.TICKED = true$ . Then the same argument as in Case 1 shows that

$$s.Ftime(TICK) \geq s.Ltime(LOCAL) + c_1 - l.$$

Case 3:  $\pi = TICK$ .

First suppose that  $FINISH(i)$  is enabled in  $s.Astate$ , for some  $i$ ,  $0 \leq i \leq n - 1$ . Then it is also enabled in  $s'.Astate$ , so the inductive hypothesis implies that

1. (a)  $s'.TIMER > 0$ ,
- (b)  $s'.Ftime(TICK) + (s'.TIMER - 1)c_1 > s'.Ltime(FINISH(i))$ , and
- (c)  $FINISH(k)$  is not enabled in  $s'.Astate$ , for any  $k \neq i$ .

We first prove that  $s.TIMER > 0$ . If not, then it must be that  $s'.TIMER = 1$ . Then the inductive hypothesis implies that

$$s'.Ftime(TICK) > s'.Ltime(FINISH(i)).$$

But then the definition of  $time(A)$  implies that  $(TICK, t)$  is not enabled in  $s'$ , since a  $FINISH(i)$  must happen first. This is a contradiction.

For invariant 1b, we see that

$$\begin{aligned} s.Ftime(TICK) &+ (s.TIMER - 1)c_1 \\ &= t + c_1 + (s'.TIMER - 1 - 1)c_1 \\ &= t + (s'.TIMER - 1)c_1, \\ &> t + s'.Ltime(FINISH(i)) - s'.Ftime(TICK) \\ &\quad \text{by inductive hypothesis,} \\ &\geq s'.Ltime(FINISH(i)) \\ &\quad \text{by the definition of } time(A), \\ &= s.Ltime(FINISH(i)). \end{aligned}$$

Thus,

$$s.Ftime(TICK) + (s.TIMER - 1)c_1 > s.Ltime(FINISH(i)).$$

The third clause carries over easily.

Now suppose (actually, it must happen) that  $s.TICKED = true$ . Then  $s.Ftime(TICK) = t + c_1$  and  $s.Ltime(LOCAL) \leq t + l$ , so

$$s.Ftime(TICK) \geq s.Ltime(LOCAL) + c_1 - l.$$

Case 4:  $\pi = GRANT(j)$ , for some  $j$ ,  $0 \leq j \leq n - 1$ .

First suppose that  $FINISH(i)$  is enabled in  $s.Astate$ , for some  $i$ ,  $0 \leq i \leq n - 1$ . If  $i \neq j$ , then  $FINISH(i)$  is also enabled in  $s'.Astate$ , so by the inductive hypothesis,  $s'.TIMER > 0$ . But this contradicts the preconditions of  $GRANT(j)$ . Therefore, it must be that  $i = j$ .

Then the effects of  $GRANT(i)$  imply that  $s.TIMER > 0$ . Note that

$$s'.Ltime(LOCAL) \geq t$$

(since  $GRANT$  is a locally controlled action) and that

$$s'.Ftime(TICK) = s.Ftime(TICK).$$

Then

$$\begin{aligned} s.Ftime(TICK) + (s.TIMER - 1)c_1 &= s'.Ftime(TICK) + (s.TIMER - 1)c_1 \\ &\geq s'.Ltime(LOCAL) + c_1 - l + (s.TIMER - 1)c_1 \\ &\quad \text{by inductive hypothesis, since } s'.TICKED = true, \\ &\geq t + c_1 - l + (s.TIMER - 1)c_1 \\ &\quad \text{by the inequality above,} \\ &= t + c_1 - l + (\lfloor (m + l)/c_1 \rfloor)c_1 \\ &> t + m = s.Ltime(FINISH(i)). \end{aligned}$$

Thus,

$$s.Ftime(TICK) + (s.TIMER - 1)c_1 > s.Ltime(FINISH(i))$$

as needed.

The mutual exclusion condition has already been shown.

It is not possible for  $TICKED = true$  in  $s$ , by the effects of the  $GRANT$ . ■

## A.2 Proof of Lemma 5.2

The proof is by induction on the length of a finite execution,  $\alpha$ , that ends in state  $s$ . The base, length 0, is trivial. So suppose that  $\alpha = \alpha'(s', (\pi, t), s)$  and the result holds for  $\alpha'$  and  $s'$ . We show it holds for  $\alpha$  and  $s$ , by considering cases.

*Case 1:*  $\pi$  is a *REQUEST*, *ELSE*, *FINISH*, *TICK* or *GRANT* action.

These steps do not change the contents of any channel or the number of processes  $i$  for which  $s.TOKEN(i) \neq not\_here$ .

*Case 2:*  $\pi = RECEIVE-TOKEN(j)$ , for some  $j$ ,  $0 \leq j \leq n - 1$ .

Since *RECEIVE-TOKEN*( $j$ ) is enabled in  $s'.Astate$  we have that  $\#tokens(j - 1) \geq 1$ . By the induction hypothesis, this implies that for all processes  $i$ ,  $s'.TOKEN(i) = not\_here$ . The length of one channel queue is decreased by one, while one token state (of  $j$ ) is changed from *not\\_here* to *available*; thus, the total number of tokens on channels plus the number of processes holding the token (i.e., having  $TOKEN \neq not\_here$ ), is preserved.

*Case 3:*  $\pi = SEND-TOKEN(j)$ , for some  $j$ ,  $0 \leq j \leq n - 1$ .

The number of processes for which  $s.TOKEN(j) = not\_here$  is decreased by one relative to  $s'$ , while the number of messages on the channels is increased by one. This implies that the sum we are interested in remained the same. ■

## A.3 Proof of Lemma 5.3

The proof is by induction on the length of a finite execution,  $\alpha$ , that ends in state  $s$ . The base, length 0, is trivial. So suppose that  $\alpha = \alpha'(s', (\pi, t), s)$  and the result holds for  $\alpha'$  and  $s'$ . We show it holds for  $\alpha$  and  $s$ , by considering cases.

*Case 1:*  $\pi = REQUEST(j)$  or  $\pi = ELSE(j)$ , for some  $j$ ,  $0 \leq j \leq n - 1$ .

First suppose that *FINISH*( $i$ ) is enabled in  $s.Astate$ , for some  $i$ ,  $0 \leq i \leq n - 1$  (where  $i$  might or might not be equal to  $j$ ). Then it is also enabled in  $s'.Astate$ . The inductive hypothesis implies that:

1. (a)  $s'.TIMER(i) > 0$ ,
- (b)  $s'.Ftime(TICK(i)) + (s'.TIMER(i) - 1)c_1 > s'.Ltime(FINISH(i))$ , and
- (c)  $s'.TOKEN(i) = used$ .

Since  $s.TIMER(i) = s'.TIMER(i)$  we have  $s.TIMER(i) > 0$ , showing 1a. Since

$$s.Ftime(TICK(i)) = s'.Ftime(TICK(i)),$$

and

$$s.Ltime(FINISH(i)) = s'.Ltime(FINISH(i)),$$

we have that

$$s.Ftime(TICK(i)) + (s.TIMER(i) - 1)c_1 > s.Ltime(FINISH(i)).$$

So we have invariant 1b. Invariant 1c carries over as this step does not change token states.

Now suppose that  $s.TICKED(i) = true$ .

Then  $s'.TICKED(i) = true$ , and

$$s'.Ftime(TICK(i)) \geq s'.Ltime(LOCAL(i)) + c_1 - l.$$

Since

$$s.Ftime(TICK(i)) = s'.Ftime(TICK(i))$$

and

$$s.Ltime(LOCAL(i)) = s'.Ltime(LOCAL(i))$$

we have that

$$s.Ftime(TICK(i)) \geq s.Ltime(LOCAL(i)) + c_1 - l.$$

So we have invariant 2.

*Case 2:*  $\pi = FINISH(j)$ , for some  $j$ ,  $0 \leq j \leq n - 1$ .

First suppose that  $FINISH(i)$  is enabled in  $s.Astate$ , for some  $i$ ,  $0 \leq i \leq n - 1$ . It cannot be that  $i = j$  so  $j \neq i$ . Then  $FINISH(i)$  is also enabled in  $s'$ . As  $FINISH(j)$  is also enabled in  $s'$ , we have, by invariant 1c, that  $s'.TOKEN(j) = used$ . Similarly, as  $FINISH(i)$  is enabled in  $s'$ , we have, by invariant 1c, that  $s'.TOKEN(i) = used$ . But this implies that the number of processes for which  $TOKEN \neq not\_here$  is at least two, contradicting Lemma 5.2. Therefore, this case cannot occur, and we have invariant 1.

For invariant 2, suppose that  $s.TICKED(i) = true$ . Then the same argument as in Case 1 shows that, for all  $i$ ,

$$s.Ftime(TICK(i)) \geq s.Ltime(LOCAL(i)) + c_1 - l.$$

*Case 3:*  $\pi = TICK(j)$ , for some  $j$ ,  $0 \leq j \leq n - 1$ .

First suppose that  $FINISH(i)$  is enabled in  $s.Astate$ . Then it is also enabled in  $s'.Astate$ , so the inductive hypothesis implies that

1. (a)  $s'.TIMER(i) > 0$ ,
- (b)  $s'.Ftime(TICK(i)) + (s'.TIMER(i) - 1)c_1 > s'.Ltime(FINISH(i))$ , and
- (c)  $s'.TOKEN(i) = r_{sed}$ .

We first prove that  $s.TIMER(i) > 0$ . If not, then it must be that  $s'.TIMER(i) = 1$ , and  $j = i$ . Then the inductive hypothesis implies that

$$s'.Ftime(TICK(i)) > s'.Ltime(FINISH(i)).$$

But then the definition of  $time(B)$  implies that  $TICK(i)$  is not enabled in  $s'$  (since  $FINISH(i)$  must happen first). This is a contradiction, so we have invariant 1a.

For the invariant 1b, if  $i = j$ , then

$$s.TIMER(i) = s'.TIMER(i) - 1$$

and we see that

$$\begin{aligned}
s.Ftime(TICK(i)) &+ (s.TIMER(i) - 1)c_1 \\
&= t + c_1 + (s'.TIMER(i) - 1 - 1)c_1 \\
&= t + (s'.TIMER(i) - 1)c_1 \\
&> t + s'.Ltime(FINISH(i)) - s'.Ftime(TICK(i)) \\
&\quad \text{by inductive hypothesis,} \\
&\geq s'.Ltime(FINISH(i)) \\
&= s.Ltime(FINISH(i)).
\end{aligned}$$

Therefore,

$$s.Ftime(TICK(i)) + (s.TIMER(i) - 1)c_1 > s.Ltime(FINISH(i)),$$

and we have invariant 1b. If  $i \neq j$  then invariant 1b follows as in Case 1. Invariant 1c carries over as this step does not change token states.

Now suppose that  $s.TICKED(i) = true$ . If  $i = j$ , then  $s.Ftime(TICK(i)) = t + c_1$  and  $s.Ltime(LOCAL(i)) \leq t + l$ , so

$$s.Ftime(TICK(i)) \geq s.Ltime(LOCAL(i)) + c_1 - l,$$

as needed for invariant 2. On the other hand, if  $i \neq j$ , then  $s'.TICKED(i) = true$  and the induction hypothesis on invariant 2 implies that

$$s'.Ftime(TICK(i)) \geq s'.Ltime(LOCAL(i)) + c_1 - l.$$

Then invariant 2 for  $s$  follows as in Case 1.

*Case 4:*  $\pi = GRANT(j)$ , for some  $j$ ,  $0 \leq j \leq n - 1$ .

Then  $s'.TOKEN = available$ . First suppose that  $FINISH(i)$  is enabled in  $s.Astate$ , for some  $i$ ,  $0 \leq i \leq n - 1$ . If  $i \neq j$  then  $FINISH(i)$  is also enabled in  $s'.Astate$ , so by inductive hypothesis (invariant 1c),  $s'.TOKEN(i) = used$ . But this contradicts Lemma 5.2, so  $i = j$ .

Then the effects of  $GRANT(j)$  imply that  $s.TIMER(j) > 0$ , so we have invariant 1a. Note that

$$s'.Ltime(LOCAL(j)) \geq t$$

and that

$$s'.Ftime(TICK(j)) = s.Ftime(TICK(j)).$$

Then

$$\begin{aligned} s.Ftime(TICK(j)) &+ (s.TIMER(j) - 1)c_1 \\ &= s'.Ftime(TICK(j)) + (s.TIMER(j) - 1)c_1 \\ &\geq s'.Ltime(LOCAL(j)) + c_1 - l + (s.TIMER(j) - 1)c_1 \\ &\quad \text{by inductive hypothesis,} \\ &\geq t + c_1 - l + (s.TIMER(j) - 1)c_1 \\ &= t + c_1 - l + \lfloor (m + l)/c_1 \rfloor c_1 \\ &> t + m = s.Ltime(FINISH(j)). \end{aligned}$$

Thus,

$$s.Ftime(TICK(j)) + (s.TIMER(j) - 1)c_1 > s.Ltime(FINISH(j))$$

and we have invariant 1b.

Invariant 1c follows from the effects of the  $GRANT$ .

Now suppose that  $s.TICKED(i) = true$ . Then the effects of  $GRANT(j)$  implies that  $j \neq i$ . Then invariant 2 follows as in Case 3.

*Case 5:*  $\pi = RECEIVE-TOKEN(j)$ , for some  $j$ ,  $0 \leq j \leq n - 1$ .

From the inductive hypothesis on invariant 1c and Lemma 5.2 it follows that  $FINISH(i)$  is not enabled in  $s'$ , hence it is not enabled in  $s$ . So we have invariant 1.

Invariant 2 follows as in Case 1.

*Case 6:*  $\pi = SEND-TOKEN(j)$ , for some  $j$ ,  $0 \leq j \leq n - 1$ .

If  $FINISH(i)$  is enabled in  $s$ , then it is also enabled in  $s'$ , but then from invariant 1a it follows that  $s'.TIMER(j) > 0$ , so  $SEND-TOKEN(j)$  is not enabled in  $s'$ . This is a contradiction, so invariant 1 holds.

Invariant 2 follows as in Case 1. ■